Saturation Patrols Sobriety Checkpoints Guide

A How-to Guide for Planning and Publicizing Impaired Driving Enforcement Efforts



TABLE OF CONTENTS

Introduction

Sample Checkpoint Evaluation Questionnaire Sobriety Checkpoint State Case Law Summary Crime Crash Clock Building Partnerships Sample Town Hall Meeting Agenda Sample Proclamation Sample Letter of Support National Partners Allied Organizations NHTSA Regional Offices. State Highway Safety Offices. State Highway Safety Offices Publicity and Promotion Media Interview Q&A's Timeline Timeline for Planning a Checkpoint or Patrol. Timeline for Promoting and Publicizing your Effort. Town Hall Meeting Timeline Impaired Driving—Law Enforcement Training DWI Detection and Standardized Field Sobriety Testing (SFST) Basic Course. Instructor Training Refresher Training Course. Drug Recognition Expert (DRE) Training Principles and Techniques of Drug Recognition Expert (DRE) Training: The DRE Instructor School Drug Impairment Training for Educational Professionals (DITEP) Youth Enforcement Workshop for Law Enforcement Managers Protecting Lives, Saving Futures Evaluation Available Materials and Other Resources	1
Crime Crash Clock Building Partnerships Sample Town Hall Meeting Agenda Sample Proclamation Sample Letter of Support National Partners Allied Organizations NHTSA Regional Offices State Highway Safety Offices Publicity and Promotion Media Interview Q&As Timeline Timeline for Planning a Checkpoint or Patrol Timeline for Promoting and Publicizing your Effort Town Hall Meeting Timeline Impaired Driving—Law Enforcement Training DWI Detection and Standardized Field Sobriety Testing (SFST) Basic Course Instructor Training Refresher Training Course Drug Recognition Expert (DRE) Training Principles and Techniques of Drug Recognition Expert (DRE) Training: The DRE Instructor School Drug Impairment Training for Educational Professionals (DITEP) Youth Enforcement Workshop for Law Enforcement Managers Protecting Lives, Saving Futures	7
Sample Town Hall Meeting Agenda Sample Proclamation. Sample Letter of Support. National Partners. Allied Organizations NHTSA Regional Offices. State Highway Safety Offices. Publicity and Promotion Media Interview Q&A'S Timeline Timeline for Planning a Checkpoint or Patrol. Timeline for Promoting and Publicizing your Effort. Town Hall Meeting Timeline Impaired Driving—Law Enforcement Training. DWI Detection and Standardized Field Sobriety Testing (SFST). Basic Course. Instructor Training Refresher Training Course. Drug Recognition Expert (DRE) Training. Principles and Techniques of Drug Recognition Expert (DRE) Training: The DRE Instructor School Drug Impairment Training for Educational Professionals (DITEP) Youth Enforcement Workshop for Law Enforcement Managers. Protecting Lives, Saving Futures	
Sample Town Hall Meeting Agenda Sample Proclamation Sample Letter of Support National Partners Allied Organizations NHTSA Regional Offices State Highway Safety Offices Publicity and Promotion Media Interview Q&A's Timeline Timeline for Planning a Checkpoint or Patrol Timeline for Promoting and Publicizing your Effort Town Hall Meeting Timeline Impaired Driving—Law Enforcement Training DWI Detection and Standardized Field Sobriety Testing (SFST) Basic Course. Instructor Training Refresher Training Course. Drug Recognition Expert (DRE) Training. Principles and Techniques of Drug Recognition Expert (DRE) Training: The DRE Instructor School Drug Impairment Training for Educational Professionals (DITEP). Youth Enforcement Workshop for Law Enforcement Managers. Protecting Lives, Saving Futures	14
Sample Proclamation Sample Letter of Support. National Partners Allied Organizations NHTSA Regional Offices. State Highway Safety Offices. Publicity and Promotion Media Interview Q&A's Timeline Timeline for Planning a Checkpoint or Patrol. Timeline for Promoting and Publicizing your Effort. Town Hall Meeting Timeline Impaired Driving-Law Enforcement Training DWI Detection and Standardized Field Sobriety Testing (SFST). Basic Course. Instructor Training Refresher Training Course. Drug Recognition Expert (DRE) Training. Principles and Techniques of Drug Recognition Expert (DRE) Training: The DRE Instructor School Drug Impairment Training for Educational Professionals (DITEP). Youth Enforcement Workshop for Law Enforcement Managers. Protecting Lives, Saving Futures.	15
Sample Letter of Support National Partners	20
National Partners	
Allied Organizations NHTSA Regional Offices. State Highway Safety Offices. Publicity and Promotion Media Interview Q&A's Timeline Timeline for Planning a Checkpoint or Patrol. Timeline for Promoting and Publicizing your Effort. Town Hall Meeting Timeline. Impaired Driving—Law Enforcement Training. DWI Detection and Standardized Field Sobriety Testing (SFST). Basic Course. Instructor Training. Refresher Training Course. Drug Recognition Expert (DRE) Training. Principles and Techniques of Drug Recognition Expert (DRE) Training: The DRE Instructor School Drug Impairment Training for Educational Professionals (DITEP) Youth Enforcement Workshop for Law Enforcement Managers. Protecting Lives, Saving Futures	
NHTSA Regional Offices. State Highway Safety Offices. Publicity and Promotion Media Interview Q&A's. Timeline Timeline for Planning a Checkpoint or Patrol Timeline for Promoting and Publicizing your Effort Town Hall Meeting Timeline. Impaired Driving—Law Enforcement Training. DWI Detection and Standardized Field Sobriety Testing (SFST). Basic Course. Instructor Training Refresher Training Course Drug Recognition Expert (DRE) Training Principles and Techniques of Drug Recognition Expert (DRE) Training: The DRE Instructor School. Drug Impairment Training for Educational Professionals (DITEP). Youth Enforcement Workshop for Law Enforcement Managers. Protecting Lives, Saving Futures.	
State Highway Safety Offices Publicity and Promotion Media Interview Q&A's Timeline Timeline for Planning a Checkpoint or Patrol Timeline for Promoting and Publicizing your Effort Town Hall Meeting Timeline Impaired Driving—Law Enforcement Training DWI Detection and Standardized Field Sobriety Testing (SFST) Basic Course Instructor Training Refresher Training Course Drug Recognition Expert (DRE) Training Principles and Techniques of Drug Recognition Expert (DRE) Training: The DRE Instructor School. Drug Impairment Training for Educational Professionals (DITEP). Youth Enforcement Workshop for Law Enforcement Managers Protecting Lives, Saving Futures Evaluation.	
Publicity and Promotion Media Interview Q&A's Timeline Timeline for Planning a Checkpoint or Patrol. Timeline for Promoting and Publicizing your Effort. Town Hall Meeting Timeline Impaired Driving—Law Enforcement Training DWI Detection and Standardized Field Sobriety Testing (SFST). Basic Course Instructor Training Refresher Training Course Drug Recognition Expert (DRE) Training Principles and Techniques of Drug Recognition Expert (DRE) Training: The DRE Instructor School Drug Impairment Training for Educational Professionals (DITEP). Youth Enforcement Workshop for Law Enforcement Managers. Protecting Lives, Saving Futures.	
Media Interview Q&A's Timeline Timeline for Planning a Checkpoint or Patrol	
Timeline Timeline for Planning a Checkpoint or Patrol	
Timeline for Planning a Checkpoint or Patrol	
Timeline for Promoting and Publicizing your Effort. Town Hall Meeting Timeline	45
Town Hall Meeting Timeline Impaired Driving—Law Enforcement Training DWI Detection and Standardized Field Sobriety Testing (SFST) Basic Course Instructor Training Refresher Training Course Drug Recognition Expert (DRE) Training Principles and Techniques of Drug Recognition Expert (DRE) Training: The DRE Instructor School Drug Impairment Training for Educational Professionals (DITEP) Youth Enforcement Workshop for Law Enforcement Managers Protecting Lives, Saving Futures Evaluation	
Impaired Driving–Law Enforcement Training DWI Detection and Standardized Field Sobriety Testing (SFST) Basic Course Instructor Training Refresher Training Course Drug Recognition Expert (DRE) Training Principles and Techniques of Drug Recognition Expert (DRE) Training: The DRE Instructor School Drug Impairment Training for Educational Professionals (DITEP) Youth Enforcement Workshop for Law Enforcement Managers Protecting Lives, Saving Futures Evaluation	
DWI Detection and Standardized Field Sobriety Testing (SFST) Basic Course Instructor Training Refresher Training Course Drug Recognition Expert (DRE) Training Principles and Techniques of Drug Recognition Expert (DRE) Training: The DRE Instructor School Drug Impairment Training for Educational Professionals (DITEP) Youth Enforcement Workshop for Law Enforcement Managers Protecting Lives, Saving Futures	48
Basic Course	49
Instructor Training	49
Refresher Training Course	
Drug Recognition Expert (DRE) Training	
Principles and Techniques of Drug Recognition Expert (DRE) Training: The DRE Instructor School Drug Impairment Training for Educational Professionals (DITEP)	
Drug Impairment Training for Educational Professionals (DITEP) Youth Enforcement Workshop for Law Enforcement Managers. Protecting Lives, Saving Futures Evaluation	
Youth Enforcement Workshop for Law Enforcement Managers Protecting Lives, Saving Futures	
Evaluation	
	51
Available Materials and Other Resources	<i>5</i> 3
	. 55
Order Form	62

Contents of booklet's back pocket

Bounce back card
One printed poster
Media Outreach Tools
Camera ready art for print PSA
Camera ready art for hand-out flier
Camera ready logo sheet



INTRODUCTION

It Takes a Criminal Justice Approach

There's no debating that when communities mobilize and stand united against impaired drivers, lives are saved. The key to protecting innocent victims from impaired drivers is taking a systematic approach that includes highly visible and coordinated efforts by law enforcement, prosecutors, judicial officials, traffic safety organizations and community partners.

Best Practices for Best Results

This guidebook provides you a collection of practical best practices for conducting coordinated criminal justices activities aimed at stopping impaired driving. It's designed for use year-round and contains sections on Building Partnerships, Publicity and Promotions, Timelines, Available Resources and Training Courses. These recommendations were developed with the assistance of a broad partnership that includes the National Association of Governors' State Highway Representatives, Mothers Against Drunk Driving, Nationwide Insurance, the International Association of Chiefs of Police, National Sheriffs' Association, National Organization of Black Law Enforcement Executives, Hispanic American Police Command Officers Association, Operation C.A.R.E, National District Attorneys' Association and National Association of Prosecutor Coordinators.

Americans Support Getting Tough on Impaired Drivers

Communities throughout America support increased criminal justice efforts to stop this illegal and life threatening offense. Studies show that the majority of Americans consider impaired driving one of our nation's most important social issues, ahead of healthcare, poverty/hunger, racism and education. Nearly 97 percent of Americans view impaired driving as a major threat to the community. As a result, the majority of Americans support increased use of enforcement efforts, such as saturation patrols and sobriety checkpoints, to protect innocent victims. And, two-thirds of Americans strongly endorse the use of stricter and more severe penalties against impaired drivers, to protect themselves and their loved ones.

Turn Up the Volume in Your Community – Publicize What You're Already Doing

As with any criminal offense, the best way to deter impaired driving is through a highly visible effort by the entire criminal justice system – enforcement, prosecution, adjudication and sanctions – to reinforce the belief that violators are criminals and that it is likely that impaired drivers are at high risk of being caught, prosecuted and adjudicated. Every law enforcement agency has the legal ability to conduct saturation patrols and most States allow the use of small- and large-scale sobriety checkpoints.

Join the You Drink & Drive. You Lose. National Mobilization

Every July and December, the You Drink & Drive. You Lose. National Mobilizations are conducted in partnership with criminal justice and traffic safety partners in all 50 States. The goal is to build on the incredible momentum and the hard work already taking place in communities throughout America to stop impaired driving and save lives. The mobilizations take place in July and December for a reason – Summer is when alcohol-related crashes occur most frequently and December is an appropriate time to promote the issue, because of public perception that holiday celebrations increase the consumption of alcohol and impaired driving.

New Media Outreach Toolkits for each Mobilization

Before every mobilization, NHTSA distributes new media out-reach materials to criminal justice and traffic safety partner organizations that are involved in preventing impaired driving. In many cases all you have to do is fill in the blanks and add your logos. The toolkits are designed specifically to support each National Mobilization and provide specific messages and materials for each group that include press releases, talking points, camera-ready artwork, a poster, fact sheets, handouts for the public at checkpoints, a print PSA, and live-read radio PSAs. The toolkits are typically available in print, CD-ROM, and web versions two months before the mobilizations.

Watch for New Materials

For more information on the *You Drink & Drive. You Lose.*National Mobilizations and NHTSA Impaired Driving Program, please visit the NHTSA web site at www.nhtsa.dot.gov.

HOW TO GUIDE

UNDERSTANDING THE PROBLEM

Impaired Driving is no Accident – It's a Serious & Costly Crime

As a community, we all support law enforcement efforts to protect us from theft, burglary and assault. Yet, many otherwise law-biding citizens continue to view impaired driving merely as a traffic offense. Don't be fooled. Impaired driving is no accident nor is it a victimless crime. It's a serious crime that kills more than 16,000 people and injures nearly 305,000 others every year. Every 32 minutes, someone in America dies in an impaired driving crash. Every two minutes, someone is injured. Law enforcement agencies in every State and locality are serving on the frontlines in the fight against this deadly threat to America's communities. Traffic crashes are not only a threat to our citizens but are also the leading cause of death for law enforcement officials.

More communities are also beginning to understand the economic cost of this criminal activity. Impaired driving cost the public more than \$110 billion a year. Alcohol-related crashes are deadlier and more serious than other crashes and they affect everyone - annually people other than the drinking driver pay \$51 billion of the alcohol-related crash bill.

The Message is Clear – Americans Support Getting Tough on Impaired Driving

Communities throughout America support increased criminal justice efforts to stop this illegal and life threatening offense. Studies show that the majority of Americans consider impaired driving one of our nation's most important social issues, ahead of healthcare, poverty/hunger, racism and education. Nearly 97 percent of Americans view impaired driving as a major threat to the community. As a result, the majority of Americans support increased use of enforcement efforts, such as saturation patrols and sobriety checkpoints, to protect innocent victims. Furthermore, two-thirds of Americans strongly endorse the use of stricter and more severe penalties against impaired drivers, to protect themselves and their loved ones.

Take a Stand Against Impaired Driving

We have reached a crossroads in our efforts to prevent this deadly crime. If we are to significantly reduce the number of alcohol- and drug-related injuries and fatalities, we must all do more to influence behavior by changing the perception that impaired driving is merely a victimless traffic offense. Take a stand and help to raise awareness that impaired driving is a



deadly crime that has severe personal consequences, and that it will no longer be tolerated.

Community-based partnerships, along with highly visible criminal justice activity are the keys to winning the battle against impaired driving. Studies show that two of the most effective tools are sobriety checkpoints and saturation patrols. This guide was developed to help you get started and contains information on basic activities and how to get more information to help you expand your efforts.

Costs Per Alcohol-related Injury

The average alcohol-related fatality in the United States cost \$3.2 million:

- \$1.2 million in monetary costs
- \$2.0 million in quality of life losses

The estimated cost per injured survivor of an alcohol-related crash averaged \$79,000:

- \$36,000 in monetary costs
- \$43,000 in quality of life losses

Source: NHTSA The Impaired Driving State Cost Fact Sheets, Alan F. Jensen, J.D., M.A.; Ted R. Miller, Ph.D.; Kenya L. Covington, M.A., of the Public Services Research Institute, 1999.

The Difference Between Sobriety Checkpoints and Saturation Patrols

What are sobriety checkpoints?

At sobriety checkpoints, law enforcement officials evaluate drivers for signs of alcohol or drug impairment at certain points on the roadway. Vehicles are stopped in a specific sequence, such as every other vehicle or every fourth, fifth or sixth vehicle. The frequency with which vehicles are stopped depends on the personnel available to staff the checkpoint and traffic conditions.

What are saturation patrols?

Saturation patrols involve an increased enforcement effort, targeting a specific area, to identify and arrest the impaired driver. Multiple agencies often combine and concentrate their resources to conduct saturation patrols.



SOBRIETY CHECKPOINTS AND SATURATION PATROLS

In communities across the United States, only one arrest is made for every 772 impaired driving trips. Law enforcement resources must be used efficiently and effectively in order to reduce impaired driving. Saturation patrols and sobriety checkpoints act as deterrents to drivers who drink or use drugs and remind the general public that impaired driving is a crime. Checkpoints and patrols increase the perceived risk of arrest if they are adequately publicized.

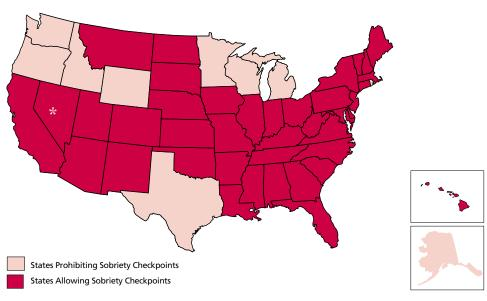
Are Sobriety Checkpoints Legal?


The U.S. Supreme Court upheld the constitutionality of sobriety checkpoints in 1990. If conducted properly, sobriety checkpoints do not constitute illegal search and seizure in most states. The U.S. Supreme Court decision held that the interest in reducing alcohol-impaired driving was sufficient to justify the brief intrusion of a properly conducted sobriety checkpoint.

Most states allow sobriety checkpoints. Many states set their own guidelines to supplement the federal rules. For example, many states require advance notice of the checkpoint to the public. A few states require the production of police studies showing why a checkpoint location is selected. One state requires police to obtain a Superior Court order before the checkpoint may be conducted. A list of states that permit sobriety checkpoints, and the case law or legislation allowing them, appears on page 12.

If a checkpoint complies with the federal requirements, it does not violate the United States Constitution. Most states have decided the issue under their own constitutions as well.

In states where sobriety checkpoints are prohibited, the reasons vary as to why they aren't allowed. Eleven states currently prohibit any type of sobriety checkpoint. The map below illustrates states that do and do not permit sobriety checkpoints.





HOW-TO GUIDE FOR CONDUCTING SOBRIETY CHECKPOINTS

This How-to Guide can help you plan your impaired driving enforcement activities. It describes operational procedures that may help ensure that sobriety checkpoints are conducted legally, effectively and safely. These points are consistent with those specified in court decisions, including the U.S. Supreme Court ruling in Michigan v. Sitz that upholds the constitutionality of sobriety checkpoints.

Guidelines are provided below for effectively implementing either a full-scale sobriety checkpoint or a scaled-back sobriety checkpoint for agencies with limited resources. However, it is your responsibility to verify that these guidelines meet your state's requirements.

Full-Scale Sobriety Checkpoint Tips

The difference between full- and small-scale sobriety checkpoints is generally defined by staffing levels, human resources or personnel. A full-scale effort might use 10 to 12 officers or more. Law enforcement agencies should assign a sworn, uniformed officer to supervise the planning of a sobriety checkpoint. This officer needs to be highly knowledgeable of your state's sobriety checkpoint rules and regulations, as he or she will be responsible for the overall operation and staffing of the activity.

Small-Scale Sobriety Checkpoint Tips

Sobriety checkpoints can be labor intensive, but some agencies may have too few personnel to staff a full-scale checkpoint. Small-scale checkpoints are operated under the same guidelines as larger-scale programs, while using only three to five officers, plus a cadre of volunteers.

For these smaller operations, duties should be delegated to all personnel assigned to staff the checkpoint. Uniformed officers must be present to conduct impaired driver evaluations, and to make arrests when necessary. Volunteers are needed to assist with any additional duties or needs that may arise. As with all sobriety checkpoints, the safety and convenience of motorists and law enforcement personnel are priorities.

A timeline appears in *Section IV: Timelines* to help you with your planning.

Enlist Prosecutorial and Judicial Support

- The expertise of a prosecuting attorney (district attorney, attorney general, etc.) should be an integral part of the sobriety checkpoint planning process. Once enlisted, the prosecutor can advise you on legally acceptable procedures in planning and operating a sobriety checkpoint in your community.
- A prosecutor can also help to identify legally mandated requirements and the types of evidential information that will be needed to prosecute cases that arise from checkpoint apprehensions.
- The jurisdiction's presiding judge should be informed of the proposed checkpoints and procedures if the judiciary is to accept their use.
- The judge can also provide insight on what steps are required to effectively adjudicate cases.

Review Existing Laws and Departmental Policy

- Plan sobriety checkpoints far in advance to ensure that the checkpoint meets legal requirements.
- An unregulated sobriety checkpoint can potentially be ruled unconstitutional or illegal in your state's courts.
- Deviating from established, acceptable procedures has been used as evidence against law enforcement officials in court.

Operational Briefings

- A sobriety checkpoint must be run smoothly to be effective. A sobriety checkpoint's success depends upon a collaborative, organized effort from everyone involved.
- All law enforcement officials and sobriety checkpoint personnel should be well versed in all standard procedures and operations.
- Brief all assigned staff and volunteers on the procedures, and make sure they are prepared for their roles at the checkpoints.

Contingency Planning

- Agencies should prepare alternative plans to deal with inclement weather, traffic congestion, road construction or other traffic safety issues.
- Federal, state and local jurisdictions may require full documentation of any deviation from the predetermined plan.

Site Selection

- Identify locations with a high incidence of impaired driving related crashes or fatalities.
- When selecting a site for a sobriety checkpoint, the safety of the general public is the top priority.
- Conduct the checkpoint with the least amount of inconvenience and intrusion to the motorist.
- Consider the safety of your officers and volunteers when selecting a site. Visibility is an important factor.
- Take into account the traffic volume, single-vehicle collision history and impaired driving arrest history of a particular stretch of road before choosing it as a site.
- Choose several stretches of roadway as potential locations for sobriety checkpoints.
- A sobriety checkpoint's effect on traffic flow should be measured before committing to a location. To determine a roadway's potential traffic build-up, estimate the time necessary to conduct a single motorist interview. Multiply the time by the number of available officers and divide by the average number of vehicles that can be expected at that location during the checkpoint.
- If it is not practical to check every passing vehicle, the method used to determine which vehicles are stopped must appear in the administrative order authorizing the use of sobriety checkpoints, depending on your state's laws.
- Select a site with ample shoulder space for detained motorists and vehicles, as well as room for potential traffic "back-up" and officers and volunteers

Sufficient Warning Devices

 Make sure that the sobriety checkpoint is visible from a far distance so that motorists have time to stop safely.
 Electronic warning signs, law enforcement vehicles and flares can provide sufficient warning to motorists.



- Programmable warning signs, flares, fuses, and safety cones or similar devices should be used in combination with marked patrol vehicles with warning lights flashing.
- Plan sufficient roadway illumination and lighting necessary for officer and motorist safety. Portable lighting may be used if permanent lighting is not available.
- Activate flashing warning lights on marked patrol vehicles parked near the checkpoint.
- Be sure that traffic-warning devices comply with federal, state or local transportation codes.
- Warning devices should comply with the Manual of Uniform Traffic Control Devices (MUTCD).

Visible Police Authority

- The purpose of a sobriety checkpoint is not to frighten motorists, but to make them feel reassured and safe.
- The presence of uniformed officers and marked vehicles is very important — they confirm the legitimacy of the activity and ease the intrusion on motorists.

Detection and Investigation Techniques

- Without proper training, the sobriety checkpoint will not yield the desired result — a reduction in impaired driving.
- Law enforcement officials assigned to sobriety checkpoints need to be properly trained in detection of impaired drivers.
- Officers assigned to sobriety checkpoints should be fully trained in DWI Detection and the battery of Standardized Field Sobriety Tests (SFST). NHTSA has a SFST training course available for law enforcement officers. Please contact your state highway safety office or NHTSA regional office.

- A Passive Alcohol Sensor may be used to detect the presence of alcohol in a suspected motorist. These devices use alcohol-specific fuel cells and air pumps to sample ambient air near the mouth of drivers who do not actively have to participate. When it records alcohol, the results are only approximate; that is, the device provides information on the presence but not the amount of alcohol.
- Motorists suspected of impaired driving should be directed to move their vehicle from the lane of traffic to a pre-determined holding area.
- If the motorist appears impaired, a volunteer or an officer should move the vehicle.
- Officers should ask non-incriminating, divided-attention questions (i.e., requesting drivers license and registration) and follow with the SFST battery of tests (including the Horizontal Gaze Nystagmus, the Walk-and-Turn test and the One-Leg Stand test).
- Once the SFST is completed, a portable breath testing device should be administered (if allowed in your jurisdiction).
- If the officer suspects the subject is impaired by substances other than alcohol (meaning that the suspect registers a low BAC but appears impaired), a Drug Recognition Expert (DRE) should be called in to assist.
- If a DRE is not available, the officer should proceed with normal departmental procedures regarding drug-impaired drivers.

Chemical Testing Logistics

- Because of the nature of the activity, authorities should make available evidential chemical testing or transportation to such facilities
- Some form of chemical test must be included.

Public Information and Education

- Invite the media to cover the checkpoint or a training session in preparation for it. For more information on working with the media, refer to Section III: Publicity and Promotion.
- To effectively educate the public regarding sobriety checkpoints, law enforcement agencies need to promote them with confidence.
- Sobriety checkpoints can also be an opportunity to educate the motoring public about impaired driving, speeding, child restraint and seat belt usage (if time and state laws allow it).
- Because only a small percentage of the driving population is affected, most people will only know about sobriety checkpoints through word-of-mouth or media reports.
- Pamphlets, flyers and other promotional materials may be distributed to passing vehicles. A camera-ready flyer is located in the back pocket of this Booklet. You can make as many copies as you need. Or you can enlist a local sponsor to reproduce copies for you. Offer to place the sponsor's logo on the flier in exchange for their donation.
- Invite prosecutors and judges to a checkpoint.

Data Collection and Evaluation

- Drivers and riders passing through the checkpoint should be given the opportunity to evaluate it via a brief questionnaire, which can be handed out to motorists and mailed back to the law enforcement agency.
- This will not only provide you with information useful when planning your next enforcement effort, but can also be used in your communications strategy (e.g., "00% of drivers that passed thru our town's checkpoints last month supported them").

Sample Sobriety Checkpoint Questionnaire to the Public

Help your local law enforcement refine their efforts to halt impaired driving! (Fill out the following questionnaire and drop it in the mail to [YOUR DEPARTMENT'S ADDRESS].)

Is this the first sobriety checkpoint that you have encountered? ☐ Yes, this is the first checkpoint I have ever encountered. ☐ No. If no, where and when was the previous checkpoint?								
Did you hear about the Sobriety Checkpoint in advance? ☐ Yes ☐ N o								
If yes, where did you hear about the Checkpoint? □ Television □ Radio □ Newspaper □ Friend □ Community Group/Church Group □ Other (please specify)								
Approximately how long did you have to wait in line before you passed through the checkpoint? Less than a minute 1-3 minutes 7-10 minutes More than 10 minutes								
[ENTER LOCAL IMPAIRED DRIVING STATISTICS] occur each year in our community. Do you feel that the wait time you experienced at the checkpoint was worth it make our roads safer? ☐ Yes, the inconvenience is worth it to make sure our streets are safe ☐ No								
Do you have any other comments or suggestions?								

Be sure to include your agency's address on the

reverse side of the questionnaire.

HOW-TO GUIDE FOR CONDUCTING SATURATION PATROLS

As with sobriety checkpoints, effective saturation patrols require careful planning. For enforcement agencies conducting their first saturation patrol, it is recommended to begin with a small-scale enforcement project. Eventually, larger enforcement projects can be explored as experience is gained. But whether the saturation patrol is large-scale or narrowly focused, there is one important key for success: the solicitation of ideas from participating coordinators. By sharing ideas, suggestions and solutions, program participants can sustain a high level of motivation and assist in streamlining the overall operation of the saturation patrol.

Consider these areas when planning a saturation patrol:

Enlist Prosecutors/Judges

- Notify local prosecuting attorney(s) regarding plans to conduct a saturation patrol.
- Alert area courts, juvenile, and jail authorities about your plans so that additional staff can be assigned, if necessary.
- Invite these offices to help plan the saturation patrols.
- Ask these offices for ideas to streamline the arrest and booking procedures for individuals detained as a result of the patrol.

Jurisdiction Review and Mutual Aid

- Consider jurisdiction issues and boundaries for saturation patrols involving multiple law enforcement agencies.
 Provide court boundary maps to each participating officer.
- Specify geographic area for saturation patrol. Saturation patrols cover a broader area than checkpoints.
- Consult Mutual Aid Agreements drafted to support these activities.

Operational Considerations

- Establish a command post to coordinate operations and process suspects.
- Possible command posts include police facilities, churches or public buildings. Mobile Processing Units can be used to house operations.
- Saturation patrols are perfectly legal if held under rules governing regular patrols but they focus on impaired driving.
- Warning devices are not required for saturation patrols.

- Construct a testing or detention facility to hold and process impaired driving suspects. The detention facility should be highly visible to media, easily accessible for processing suspects and large enough to stock necessary supplies.
- If needed, enlist the aid of volunteers to facilitate operations such as hospitality or administrative matters.
- Brief all participating personnel regarding proper procedures at the beginning of every saturation patrol.
- If available, incorporate the assistance of Reserve or Auxiliary Officers to assist with saturation patrols.

Consult State Departments of Alcohol Beverage Control

- Consult your state's department of Alcohol Beverage Control (ABC) for insight about locations prone to high alcohol consumption and impaired driving incidents.
- ABC may also provide information on underage impaired driving enforcement.

Appoint a Public Information Officer

- A knowledgeable Public Information Officer should be appointed to work with the media.
- Determine which materials should be distributed to the public and to violators.
- The overall effectiveness of a saturation patrol is greatly enhanced by increased publicity. A saturation patrol's success is largely determined by the number of drivers who are deterred from getting behind the wheel after drinking or taking drugs.

Detecting Impaired Driving and Riding

For motorists, these visual cues are presented in four categories:

- Problems in maintaining proper lane position
- Speed and braking problems
- Vigilance problems
- Judgment problems

For motorcyclists, some visual cues are:

- Drifting during a turn or curve
- Trouble with dismounting
- Trouble with balance at a stop
- Turning problems
- Acting inattentive to surroundings
- Inappropriate/unusual behavior

For more information on detection cues, please order The Visual Detection of DWI Motorists and The Detection of DWI Motorcyclists at NHTSA's web site at www.nhtsa.dot.gov or by faxing the order form on page 60.

- The Public Information Officer may employ the assistance of volunteers for distribution of media materials.
- Actively publicize the saturation patrol. Publicity tips are located in Section III.

Funding

- The majority of costs incurred from planning and conducting a saturation patrol should not extend beyond normal salary and benefits associated with daily law enforcement operations.
- Large jurisdictions may plan and operate saturation patrols independently; however, smaller agencies and jurisdictions can partner with other local or state law enforcement agencies to conduct a multi-jurisdictional saturation patrol.
- Other funding options may be explored as the saturation patrol program develops, such as the State Highway Safety Offices, foundations, other traffic safety groups and the private sector.

Training

- Verify that participating officers are skilled in visual detection cues for impaired drivers and motorcycle riders.
- Officers assigned to the patrol should fully understand SFST and be trained in D.U.I. detection.
- Officers serving as DREs should be present during saturation patrols.
 Information regarding SFST and the Drug Evaluation and Classification
 Program is available through State Highway Safety Offices, NHTSA
 Regional Offices and the IACP.
- Reinforce to law enforcement the fact that impaired driving is a violent crime that kills, and that communities want saturation patrols because they make citizens feel safer.
- Remember that it costs more to prosecute a repeat offender than to prosecute a murderer.

Crime Lab Technicians

- Notify employees involved with chemical testing procedures of a potential increase in breath testing and instrument calibrations.
- Alert lab personnel regarding a potential increase in blood and urine samples submitted for alcohol and drug analysis.

Support Resources

- Display reflective placards identifying the enforcement project. Placards can be placed on the sides of patrol vehicles and processing centers.
- Placards increase the public perception of the risks associated with driving while impaired.

Warrant Service

 Assign officers to the enforcement and execution of outstanding warrants for alcohol- and drug-related offenses.

Consider Youth Enforcement

 Youth are involved in alcohol-related crashes at a much higher rate than drivers over 21. Law enforcement officials should target underage impaired drivers on nights when the majority of these crashes occur.

Seat Belt Enforcement

- Seat belt usage generally increases when enforced as part of saturation patrol activities.
- Use this strategy to help generate media interest in saturation patrols and public safety activities.

Departmental Reports and Documentation

 Ensure that proper paperwork is correctly routed to the assigned prosecuting attorney and court.

Program Assessment

- Conduct a debriefing at the conclusion of each saturation patrol operation. The debriefing should include all personnel involved in the operation, such as patrol officers, supervisors, administrative personnel, media relations representatives, communications officers, jail staff and transportation officers.
- Collect data regarding the number of agencies involved, number of patrol cars, and the number of arrests made and the type of arrests.
- Review enforcement and prosecution statistics, media and public responses, and a critique of entire operation.
- Evaluate planning phases, site selection and securing of the command post for overall effectiveness. Solicit ideas and suggestions from all operation personnel.
- Prepare a final report following the debriefing. Summarize all recommendations for improvement of future operations.

Recommended Questions for Administrative Review of Saturation Patrol Operations

- 1) Did the patrol effort address the stated problem?
- 2) Were the stated goals and objectives met?
- 3) Were the personnel, equipment and other resources devoted to the program adequate?
- 4) Did media coverage meet expectations?
- 5) Were all participating agencies adequately prepared and equipped for the patrol effort?
- 6) What was the public's perception of the event? Was public awareness of the problem of impaired driving in the community raised?
- 7) Was the expenditure of resources worth the results? Remember, more than just arrest numbers should be examined. Factors such as public perception, morale of participants, among others, should be considered.
- 8) If future saturation patrols are to be undertaken, what operational and policy improvements need to be made? Commanders should address issues such as expanding the program to include other agencies, or including additional operational units to further address the problem of the impaired driver.

STATUS OF SOBRIETY CHECKPOINT LEGALITY

State	Permits Sobriety Check- points?	Case Law or Legislation Governing Checkpoints	State	Permits Sobriety Check- points?	Case Law or Legislation Governing Checkpoints	
A1.1		E4E C 2 L440 (AL C 4007)	N 4'	N.	E40 NUNE 400 (NA'	
Alabama	Yes	515 So.2d 149 (Ala Cr. 1987)	Minnesota	No	519 N.W.2d 183 (Minn. 1994)	
Alaska	No	No statutory provision or case law decision.	Mississippi	Yes	The issue had not been addressed directly, but see 506 So.2d 254	
Arizona	Yes	691 P.2d 1073 (Ariz. 1984)			(1987), holding that police may stop a vehicle which evades a road-	
Arkansas	Yes	827 S.W.2d 157 (Ark. 1992)			block. See also 150 So.2d 512 (1963), upholding license checks.	
California	Yes	743 P.2d 1299 (Cal. 1987)	Missouri	Yes	755 S.W.2d 624 (Mo. App. 1988)	
Colorado	Yes	803 P.2d 483 (Colo. 1990)				
Connecticut	Yes	671 A.2d 834 (Conn.App.CT. 1996)	Montana Yes		"Safety spot checks" are authorized by Mont. Code Ann. §§46-5502.	
Delaware	Yes	See 621 A.2d 804 (Del. Super Ct. 1992). The courts have not directly upheld their constitutionality under the state constitution.			The statute authorizes checks for licenses, registration, insurance, and identification ³ .	
District of Columbia	Yes	See 629 A.2d 1 (D.C. 1993) ²	Nebraska	Yes	383 N.W.2d 461 (Neb.1986). Checkpoints may be allowed if proper standards are followed	
Florida	Yes	483 So.2d 433 (Fla. 1985)	Nevada	Yes	This issue has not been addressed	
Georgia	Yes	318 S.E.2d 693 (Ga. App. Ct. 1984)			directly, but Nev. Rev. Stat. Ann. §484.359 allows for administrative roadblocks. They are defined as stops conducted for lawful purposes,	
Hawaii	Yes	H.R.S. §§286-162.5, 286-162.6				
Idaho	No	756 P.2d 1057 (Idaho 1988)			other than identifying the occupants or emergency.	
Illinois	Yes	486 N.E.2d 880 (III. 1985)	New	Yes	N.H. Rev. Stat. Ann. §265:1-a.	
Indiana	Yes	500 N.E.2d 158 (Ind. 1986)	Hampshire		Though originally held to be unconstitutional, the Justices subsequently	
lowa	No	According to Chapter 312K			issued an opinion endorsing check- points. They are valid under the	
Kansas	Yes	673 P.2d 1174 (Kan. 1983)			state constitution only with superior court order.	
Kentucky	Yes	660 S.W.2d 677 (Ky. 1984)				
Louisiana	Yes	764 So.2d 64 (La. 2000)	New Jersey	Yes	567 A.2d 277 (N.J. Super. 1989)	
Maine	Yes	551 A.2d 116 (Me. 1988)	New Mexico	Yes	735 P.2d 1161 (N.M. App. 1987); 908 P.2d 756 (N.M. App. 1995).	
Maryland	Yes	479 A.2d 903 (Md. 1984)			They are generally valid under the state constitution, but the facts of	
Massachusetts	Yes	521 N.E.2d 987 (Mass. 1988)			each roadblock must be examined.	
Michigan	No	506 N.W.2d 209 (Mich. 1993)	New York	Yes	473 N.E.2d 1 (N.Y. 1984)	

^{*}Red - denotes state allows sobriety checkpoints Black - denotes state does not allow sobriety checkpoints

State	Permits Sobriety Check- points?	Case Law or Legislation Governing Checkpoints
North Carolina	Yes	N.C. Gen. Stat. §20-16.3A. Roadblocks that comply with this statute have been held constitu- tional. ⁴
North Dakota	Yes	513 N.W.2d 373 (N.D. 1994)
Ohio	Yes	651 N.E.2d 46 (Ohio App. 10 Dist.1994)
Oklahoma	Yes	884 P.2d 1218 (Okla. App. 1994)
Oregon	No	743 P.2d 711 (Or. 1987)
Pennsylvania	Yes	535 A.2d 1035 (Pa. 1987)
Rhode Island	No	561 A.2d 1348 (R.I. 1989)
South Carolina	Yes	Follows federal guidelines outlined in Michigan v. Sitz, 486 U.S. 444(1990)
South Dakota	Yes	522 N.W.2d 196 (S.D. 1994)
Tennessee	Yes	1988 Tenn. Crim. App. LEXIS 725; 1995 Tenn. Crim. App. LEXIS 836. Valid under the state constitution if conducted properly.
Texas	No	887 S.W.2d (Tex. Crim. App. 1994). They are not permissible in Texas under the federal constitution only because Texas has no statutory scheme authorizing them. ⁵
Utah	Yes	
Vermont	Yes	496 A.2d 442 (Vt. 1985)
Virginia	Yes	337 S.E.2d 273 (Va. 1985)
Washington	No	755 P.2d 775 (Wash. 1988)
West Virginia	Yes	460 S.E.2d 48 (W.Va. 1995). They are constitutional when conducted with in predetermined guidelines.
Wisconsin	No	Wis. Stat. §349.02(2)(a) prohibits sobriety checkpoints.
Wyoming	No	Wyo. Stat. §7-17-101 et seq. ⁶

Footnotes

- According to the court,
 "Delaware has considered the
 constitutionality of DUI roadblocks and has found no per se
 Fourth Amendment
 violation...The stopping of a
 vehicle within the purview of
 a sobriety checkpoint remains
 a legitimate tool for the enforcement of laws prohibiting driving
 while under the influence."
- 2 The court held that checking for impaired drivers is a lawful justification for a roadblock. It cited Michigan v. Sitz, 496 U.S. 444 (1990) as authority.
- 3 Note that the Highway Traffic Safety office indicated that the statute is used as authority for spot checks of safety belts as well as impaired driving.
- 4 See State v. Barnes, 472 S.E. 2d 784 (N.C. Ct. App.1996).
- 5 The court upheld that the federal constitution requires the legislature to enact constitutional guidelines before checkpoints may be conducted.
- 6 Since the statute defines only specific areas of authorized roadblocks, all others are foreclosed.

Source: National Highway Traffic Safety Administration.

CRIME CRASH CLOCK



- 34 minutes
- aggravated assault every 35 seconds
- violent crime every 22 seconds
- property crime every 3 seconds
- crime every 3 seconds

- alcohol-related crash fatality every 33 minutes
- fatality every 13 minutes
- injury every

 15 seconds
- property damage every 8 seconds
- crash every 5 seconds

BUILDING Partnerships

BUILDING PARTNERSHIPS IN YOUR COMMUNITY



A KEY TO EFFECTIVE SOBRIETY CHECKPOINTS AND SATURATION PATROLS

ommunity support is a key to conducting successful sobriety checkpoints and saturation patrols. If your department has already established partnerships then you understand the value of these alliances. If not, you can begin building partnerships with advocacy and health care groups, local businesses, schools, judges, prosecutors, and elected officials. Partners can help you get the message out that your community stands behind efforts to rid the streets and highways of impaired drivers.

Working With Community Outreach and Advocacy Groups

In most cases, community outreach and advocacy groups are primed and ready to assist law enforcement's efforts. MADD chapters have existing programs and publicity drives that you can capitalize on.

MADD may be able to supply you with a volunteer corps to help set up checkpoints or to distribute informational literature to the public during the *You Drink & Drive. You Lose.* mobilizations.

Another potential supply of volunteers can be found in SADD (Students Against Destructive Decisions) chapters. Most often found in high schools, SADD members are eager to support law enforcement efforts. They can also help make inroads educating their peers about the existence of zero tolerance laws and the consequences of underage drinking. Take the opportunity to partner with SADD chapters in your community and to take part in school activities. Encourage the involvement of youth advocacy groups. For a list of national youth organizations active on this issue, see the National Organization for Youth Safety (NOYS) website at www.noys.com

You Drink & Drive. You Lose.

July 4th National Enforcement Mobilization

Every year NHTSA along with thousands of law enforcement agencies and traffic safety partners conduct the *You Drink & Drive. You Lose.* National Enforcement Mobilization. Activities planned during the National Enforcement Mobilization are designed to increase awareness of the dangers of impaired driving, highlight the importance of sobriety checkpoints, encourage seat belt use, and most importantly save lives.

Tragically, the Fourth of July holiday is one of the most dangerous times for impaired driving because of the many celebrations taking place. The partnership encourages law enforcement officials to conduct highly publicized sobriety checkpoints and saturation patrols during the *You Drink & Drive. You Lose.* mobilization scheduled in July and December.

For more information on the mobilization, please see the fact sheet in the *Publication* and *Promotion* materials section, or visit NHTSA's web site at www.nhtsa.dot.gov

Neighborhood Watch groups are another example of a community-based group that is in place that can help support your efforts at sobriety checkpoints. These patrols can act as year-round patrols in their neighborhoods, alerting law enforcement to impaired driving incidents.

There are a number of other types of groups you can partner with including:

- Parent-teacher or parent-teacher-student organizations
- Recreational youth sports leagues
- Scouting troops
- · Religious groups and
- Safe Communities coalitions.

Working with Judges and Prosecutors

By securing the support of local prosecutors and judges in advance, you can help ensure that they are prepared for any cases that may come as a result of these programs. They should be educated on the issues and shown the statistics on prevention, as well as encouraged to observe a checkpoint in person. Judges and prosecutors can make excellent spokespeople for your programs as well.


Working with Business and Professional Organizations

Beyond the community groups and the judicial system, law enforcement agencies should work to secure the support of local businesses for their efforts. Businesses can distribute information to their employees notifying them of sobriety checkpoints and saturation patrols. Talk to human resource managers within local companies about inviting an officer to speak with employees about the dangers of impaired driving and what is happening in the community to prevent it.

Professional organizations such as the Rotary, Kiwanis, or the Chamber of Commerce can also provide opportunities to educate the public on your efforts to curb impaired driving. Members of these groups are often opinion leaders within their communities. As partners, they can help distribute the message that when *You Drink & Drive. You Lose.* to their colleagues and to the press.

Consider contacting these groups as well:

- Local Chamber of Commerce
- Restaurants and bars
- Food and beverage retailers and
- Beverage distributors.



It Takes a Criminal Justice System Approach

All too often impaired drivers arrive home safely and are never punished for their crimes, which only reinforces future decisions. The key to protecting innocent victims from impaired drivers is taking a systematic approach that includes highly visible and coordinated efforts by law enforcement, prosecutors, judicial officials, traffic safety organizations and community partners.

What is a "Safe Community"?

Everyone wants to live in a safe community, but what can we really do to help?

NHTSA created Safe Community coalitions to focus on ways to make the places that we live safer through partnerships with ongoing community and law enforcement activities.

A Safe Community coalition promotes activities to solve local highway and traffic safety and other injury prevention programs. It uses a grassroots approach involving its citizens in key injury problems.

Coalition members can include citizens, law enforcement, public health, medical, injury prevention, education, business, civic and service groups, public works offices, and traffic safety advocates. Members help to identify their community's top safety problems and put together a plan to address these issues.

You can find out if there is a Safe Communities program in your area by contacting your regional NHTSA office, or visit NHTSA's Safe Communities site at www.nhtsa.dot.gov/safecommunities

Health Care Workers, Your Partners on the Front Line

Health care workers can be very effective speakers for your cause. Work with them to get the word out at speaking engagements, panels, and news conferences.

Public health, medical, and health care professionals often are among the first to see the consequences of an impaired driving crash. Partnering with local medical and public health professionals provides a means for them to promote positive messages and prevent the needless crashes to which they respond. Medical, public health and emergency service organizations for your mobilization may include:

- Local hospitals
- Fire departments
- Physicians and nurses
- Local health department
- Emergency medical service providers and
- Your local American Red Cross chapter.

SECURING SUPPORT FOR SOBRIETY CHECKPOINTS IN YOUR COMMUNITY

n order to make sure you have the full support of the community and government officials behind you, it is helpful to begin a dialogue in the public forum. Several ways of generating discussion in your area are town hall meetings, writing letters to the editor of your newspaper, and letter writing campaigns. The head of your agency should begin calling your local government officials to keep them advised of the upcoming events. It is best to start planning these strategies a few months ahead of your scheduled checkpoint or patrol.

Town Hall Meetings

Town hall meetings are a good way to engage the community in a discussion about impaired driving and the need for sobriety checkpoints. Open discussions, like town hall meetings, get the dialogue flowing in your community and help educate people about the dangers of impaired driving, as well as ways you are working to stop it. They can often be organized through existing networks, such as a local Safe Communities coalition.

Meet with your partners to form a task force to choose a date and discuss how you want to plan and publicize your town hall meeting. A suggested timeline is located in *Section IV:*Timelines

The town hall meeting should feature a speakers panel. Generally, three to five speakers are enough. Each speaker should limit his or her comments to not more than five minutes. A panel could include any combination of the following:

- The Mayor
- A City Council member or County Commissioner
- The heads of law enforcement agencies in your area (Police, Sheriff, Highway Patrol)
- Local and state legislators
- A local judge who is supportive of checkpoints

- A representative of the prosecutor's office
- A member of the Chamber of Commerce
- A local Nationwide Insurance agent
- A high school or community drug and alcohol counselor
- The President or Executive Director of a local impaired driving prevention group (MADD, RID, Safe Communities)
- A local youth organization representative (SADD, MADD Youth In Action, PRIDE)
- A member of the health care community such as a nurse or physician
- A victim of an impaired driver

Next publicize your meeting date. Encourage the general public to attend. Have each partner invite their associates or members of their organization to make sure that there is a full audience. Partner with local media by inviting a reporter or TV anchor to moderate the meeting. Find out how to go about televising your town hall meeting on your local community or government access station. For tips on publicizing your meeting, please see *Section III: Publicity and Promotion*. On the day of the town hall meeting, distribute informational handouts (like the ones included in this Booklet) to the members of the audience and the press.

Sobriety Checkpoints: A Town Hall Meeting

[INSERT DATE]

AGENDA

7:00-7:05 pm

Host opens the town hall meeting and introduces each speaker

7:05-7:08 pm

Speaker #1

7:09-7:12 pm

Speaker #2

7:15-7:18 pm

Speaker #3

7:19-7:21 pm

Speaker #4

7:22-7:25 pm

Speaker #5

7:26-7:30 pm

Speech by local government official supporting sobriety checkpoints

7:31-7:45 pm

Questions from the audience

7:45-7:47 pm

Host thanks everyone for attending and officially closes town hall meeting

Speakers should be available for one-on-one interviews with members of the press following the event.



Letter Writing Campaigns

Another way to generate community support is to begin a letter writing campaign. You can start with a sample letter and distribute it to your partners. Encourage people to put their individual touch on the letter.

Getting letters to the editor printed in the paper is another way to generate discussions on sobriety checkpoints and saturation patrols in your community. Letters should be sent directly to the editor of your local newspaper or your group's newsletter. A sample letter appears on page 22 of this section.

Letter writing campaigns may also be directed at government officials. Sobriety checkpoints and saturation patrols are most effective when the force of the community and the law is behind them. In states where sobriety checkpoints are currently not allowed, a letter writing campaign can help your government officials understand their effectiveness. If checkpoints are allowed, urge government officials to observe or participate in them. If you are doing a saturation patrol, encourage government officials to ride along. The biggest impact a government official can have is to sponsor and support legislation advocating the effective use of sobriety checkpoints as a deterrent to impaired drivers.

It is best to begin the letter writing campaign at least two months before your town hall meeting is planned.

SAMPLE PROCLAMATION

WHEREAS: Each year drunk and drugged driving leads to one death every 33 minutes, one injury every two minutes and 1.5 million arrests nationally; and

WHEREAS: The National Highway Traffic Safety Administration (NHTSA) has sponsored the *You Drink & Drive. You Lose.* National Mobilization to address this public problem and crminal act; and

WHEREAS: The U.S. Supreme Court upheld the constitutionality of sobriety checkpoints in 1990; moreover the decision held that the interest in reducing alcohol-impaired driving was sufficient to justify the brief intrusion of a properly conducted sobriety checkpoint; and

WHEREAS: Sobriety checkpoints are proven to reduce impaired driving crashes both by removing impaired drivers from the road as well as deterring others from attempting to drive, and thereby lessen the hazards to innocent people; and

WHEREAS: The (ORGANIZATION) of (INSERT YOUR CITY/STATE/COUNTY NAME) considers its duty to protect our citizens from hazards such as impaired drivers of the highest priority; therefore be it

RESOLVED: That the (CITY/STATE/COUNTY) of (INSERT YOUR CITY/STATE/COUNTY NAME) hereby joins the *You Drink & Drive. You Lose.* effort in proclaiming (INSERT DATES) to be (INSERT YOUR CITY/STATE/COUNTY NAME) Sobriety Checkpoint Week; and hereby proclaims support for the use of sobriety checkpoints as a valuable weapon in the battle against impaired driving.

(Governor/Mayor/City Council/Cou									
Commiss									
Date									

Sample Letter of Support

[DATE]
[TITLE AND NAME OF GOVERNMENT OFFICIAL]
[ADDRESS]
[CITY, STATE AND ZIP CODE]

Dear Hon. [NAME OF GOVERNMENT OFFICIAL]:

As a member of our community, I would like to take this opportunity to invite you to participate in an upcoming event.

Over the **[INSERT HOLIDAY]** weekend, **[INSERT NAME OF YOUR ORGANIZATION HERE]** is teaming with **[INSERT PARTNERS]** to set up sobriety checkpoints (or saturation patrols) in our local community to help stop this senseless tragedy. This enforcement period is part of *You Drink & Drive. You Lose.* National Mobilization – an energized national effort to reduce the number of alcohol-related traffic fatalities in all 50 states. **[THE MOBILIZATION]** is scheduled to take place **[INSERT DATES]**.

In order to help achieve this goal we must redouble our efforts to stop impaired driving right here in [INSERT COMMUNITY NAME]. There were approximately [INSERT STATISTIC] alcohol and drug-related driving fatalities nationally in [INSERT YEAR], which includes [YOUR STATE OR LOCAL IMPAIRED DRIVING STATISTIC] that occurred right here in our community.

Sobriety checkpoints are proven deterrents for impaired drivers. Not only can sobriety checkpoints remove impaired drivers from the road at the checkpoint, but just the knowledge that law enforcement is out in full force can deter many from getting behind the wheel while they are impaired.

We ask that you to lend your support to the *You Drink & Drive. You Lose.* and **[MOBILIZATION]** by **[CHOOSE speaking at/attending]** our town hall meeting on **[DATE]** at **[LOCATION]**. The meeting starts at **[TIME]**. We will be initiating a community-wide discussion on ways to stop impaired driving. **[LIST OTHER AGENDA ITEMS AS APPROPRIATE]**. **[INSERT PARTNERS HERE]** will also be on hand.

If you are unable to **[CHOOSE speak at/attend]** the town hall meeting, I would like to request a letter emphasizing your position on the subject of impaired driving and stating your support for sobriety checkpoints and saturation patrols to be read to the audience.

Thank you for your continued efforts to make **[COMMUNITY]** a safe community. I look forward to hearing from you soon.

Sincerely,

[YOUR NAME HERE]
[YOUR TITLE HERE]
[YOUR ORGANIZATION]
[YOUR CONTACT INFORMATION]

National Partners

The National Highway Traffic Safety Administration has established solid relationships with several key law enforcement partners to sponsor the *You Drink & Drive. You Lose.* July mobilization. These partners include the International Association of Chiefs of Police, the National Sheriffs' Association, the National Organization of Black Law Enforcement Executives, and Operation C.A.RE (Combined Accident Reduction Effort), as well as the National Association of Governors' Highway Safety Representatives.

Beyond the national partners there are many other national organizations that are active in the fight against impaired driving. Many of the groups listed in this section have local chapters. If you are not sure that a local chapter is in your area, contact the national office. They will be able to let you know the chapter nearest you.

National Highway Traffic Safety Administration Traffic Safety Programs

400 7th Street, SW, NTS-20 Washington, DC 20590 Phone: (202) 736-1647 Web site: www.nhtsa.dot.gov

International Association of Chiefs of Police

515 N. Washington Street Alexandria, VA 22314-2357

Phone: (703) 836-6767 or (800) THE-IACP

Fax: (703) 836-4543 Web site: www.theiacp.org E-mail: spiveyk@theiacp.org

National Sheriffs' Association

1450 Duke Street
Alexandria, VA 22314-3490
Phone: (703) 836-7827
Fax: (703) 683-6541
Web site: www.sheriffs.org
E-mail: nsamail@sheriffs.org

National Organization of Black Law Enforcement Executives

4609 Pinecrest Office Park Drive, Suite F Alexandria, VA 22312-1442 Phone: (703) 658-1529 Fax: (703) 658-9479

Web site: www.noblenatl.org E-mail: noble@noblenatl.org

Operation C.A.R.E.

c/o lowa State Patrol Wallace State Office Building Des Moines, IA 50319 Phone: (515) 281-3392 Contact: Colonel Pobert Alles

National Association of Governors' Highway Safety Representatives

750 First Street, NE, Suite 720 Washington, DC 20002-4241 Phone: (202) 789-0942 Fax: (202) 789-0946

Mothers Against Drunk Driving (MADD)

511 East John Carpenter Freeway, No. 700

Irving, TX 75062

Phone: (214) 744-MADD (6233) Fax: (972) 869-2206/2207 Web site: www.madd.org

Contact: Tresa Coe Hardt (x4545) or Misty Moyse (x4558) Pesources: Information on MADD holiday awareness programs, including Designate a Driver and Tie One on for Safety; statistics and background information on impaired driving;

contacts at state and local MADD chapters.

Nationwide Insurance

One Nationwide Flaza, 1-22-04 Columbus, OH 43215-2220 Phone: (614) 677-7768 Fax: (614) 249-0870

Web site: www.nationwide.com E-mail: chippam@nationwide.com Contact: Michelle L Chippas

Health Care Organizations

American Academy of Family Physicians

11400 Tomahawk Creek Parkway

Leawood, KS 66211 Phone: (800) 274-2237 Web Ste: www.aafp.org E-mail: fp@aafp.org

Resources: Publications involving advocacy

for and education of patients.

American Ambulance Association

8201 Greensboro Drive, Suite 300

McLean, VA 22102 Phone: (703) 610-9018 Fax: (703) 610-9005

Web site: www.the-AAA.org E-mail: aaa911@the-aaa.org

Pesources: Manuals and guidelines for traffic safety

and ambulance standard practices.

American College of Emergency Physicians

P.O. Box 619911 Dallas, TX 75261-9911

Phone: (972) 550-0911 or (800) 798-1822 Fax: (800) 406-ACEP or (800) 406-2237

Web site: www.acep.org

E-mail: communications@acep.org

Resources: Fact sheets, brochures, talking points and other handouts concerning impaired and aggressive driving.

American Public Health Association

800 I St., NW

Washington, DC 20001
Phone: (202) 777-2742
Fax: (202) 777-2534
Web site: www.apha.org
E-mail: comments@apha.org

Pesources: News and publications involving advocacy

and scientific research information.

National Association of School Resource Officers

9912EWatermill Circle Boyton Beach, FL 33437 (561) 738-0304

Contact: Terri Porter E-mail: terre815@aol.com

American Trauma Society

8903 Presidential Parkway #512, Upper Marlboro, MD 20772

Phone: (800) 556-7890 or (301) 420-4189

Fax: (301) 420-0617

Web site: www.amtrauma.org E-mail: ats@amtrauma.org

Resources: Professional educational courses

and institutional seminars.

Emergency Nurses CARE, Inc. (Cancel Alcohol-Related Emergencies)

205 South Whiting Street #403

Alexandria, VA 22304 Phone: (703) 370-4050 Fax: (703) 370-4005 Web site: www.ena.org E-mail: encare@aol.com

Resources: Emergency healthcare professionals in 46 states who volunteer to present programs about underage alcohol

use, impaired driving, and safety belt use.

International Association of Fire Chiefs (IAFC)

4025 Fair Fidge Drive Fairfax, VA 22033-2868 Fhone: (703) 273-0911 Fax: (703) 273-9363 Web site: www.iafc.org E-mail: dirmic@afc.org

Resources: Publications and advocacy materials for local fire

and EMS officials.

National Association of EMS Physicians (NAEMSP)

P.O. Box 15945-281 Lenexa, KS 66285-5945

Phone: (913) 492-5858 or (800) 228-3677

Fax: (913) 541-0156 Web site: www.naemsp.org E-mail: info-naemsp@goamp.com

Resources: Educational materials, conferences and other meetings concerning safe driving practices.

National Association of Emergency Medical Technicians (NAEMT)

408 Monroe Street Clinton, MS39056-4210

Phone: (800) 34-NAEMT or (601) 924-7744

Fax: (601) 924-7325

Web site: http://www.naemt.org E-mail: naemthg@aol.com

Pesources: Educational software, graphics, policies

and press releases.

Community and Advocacy Organizations

Citizens AgaiNst Drug Impaired Drivers (C.A.N.D.I.D.)

P.O. Box 170970

Milwaukee, WI 53217-8086 Phone: (414) 352-2043 Fax: (414) 352-7080 E-mail: candid@candid.org

Citizens for Reliable and Safe Highways (CRASH)

P.O. Box 14380

Washington, DC 20044 Phone: (888) 353-4572 Fax: (202) 638-6874

Web site: www.trucksafety.org E-mail: crash@trucksafety.org

Resources: A variety of fact sheets and other public education materials about large vehicle operation and driving safety.

Join Together

441 Stuart Street

7th Hoor

Boston, MA 02116 Phone: (617) 437-1500 Fax: (617) 437-9394

Web site: www.jointogether.org E-mail: info@ointogether.org

Resources: Supports community-based efforts to reduce, prevent, and treat substance abuse across the nation. Offers reports, newsletters and community action toolkits; the National Leadership Fellows program; public policy panels;

technical assistance and surveys.

Recording Artists, Actors and Athletes Against Drunk Driving (RADD)

4370 Tujunga Avenue, Suite 105

Studio City, CA 91604 Phone: (818) 752-7799 Fax: (818) 752-7742

Web site: http://www.radd.org

Contact: Erin Meluso E-mail: radd1@aol.com

Resources: Top performers in the entertainment and sports world lend their resources to create "designated driver" PSAs for broadcasters in an effort to help stop impaired driving. RADD has copies of the 1998 PSAs CD (30 seconds each). While supplies last, cost is just \$4.00 each for shipping and handling. Request a RADD order form by faxing to (818) 752-7792.

Remove Intoxicated Drivers (RID-USA)

P.O. Box 520

Schenectady, NY 12301 Phone: (518) 372-0034 Fax: (518) 370-4917 Contact: Doris Aiken

Web site: www.crisny.org/not-for-profit/ridusa

E-mail: ridusa@crisny.org

Resources: Mailing of planners, bulletins, newsletters,

and information booth distribution.

Safe Communities

NHTSA Region VI 819 Taylor Street Poom 8a38

Fort Worth, TX 76102-6177 Phone: (817) 978-3653 Fax: (817) 978-8339

Student/Youth Organizations

American School Health Association (ASHA)

18010 Fence Post Court Gaithersburg, MD 20879

(301) 948-0686

Contact: Michelle Wright E-mail: michelle02mhs@aol.com

BACCHUS and GAMMA Peer Education Network

P.O. Box 100430 Denver, CO 80250 Phone: (303) 871-0901 Fax: (303) 871-0907

Web site: www.bacchusgamma.org

E-mail: dhunter@du.edu Contact: Drew Hunter

Resources: Impaired driving prevention program for college students; college student advocates are available to serve on

community task forces.

National Interfraternity Conference

3901 West 86th Greet, Suite 390 Indianapolis, IN 46268-1791 Phone: (317) 872-1112 Fax: (317) 872-1134

Contact: Matthew Holley, Director, Alcohol Education Initiatives

National Organization for Youth Safety (NOYS)

National Highway Traffic Safety Administration Office of Communications and Outreach

Room 5119

400 Seventh Street, SW Washington, DC 20590 Phone: 202-366-2696 Fax: 202-366-6916 Contact: Cheryl Neverman

E-mail: cneverman@nhtsa.dot.gov

Website: www.noys.org

Pesources: NOYS has two publications: the "Speak Out and Make NOYS" advocacy training manual and the New Years Eve NOYS 2000 Party Flanner with accompanying banner and poster. NOYS also provides training for these youth in many areas including public speaking, presentation skills, advocacy skills, etc.

RADDKids

4370 Tujunga Ave Studio City, CA 92679 Phone: (949) 766-9166 Fax: (949) 766-9167 Contact: Bryton McClure

E-mail: raddkids@aol.com

Students Against Destructive Decisions, Inc. (SADD)

255 Main Street P.O. Box 800

Marlboro, MA 01752 Phone: (508) 481-3568 Fax: (508) 481-5759 Web site: www.sadd.com Contact: MaryLou Vanzini (x2) E-mail: marylou@nat-sadd.org

Resources: Information on SADD impaired driving

prevention activities for young people.

Transportation and Highway Safety Organizations

AAA Foundation for Traffic Safety

1000 AAA Drive

Heathrow, FL 32746-5063
Phone: (407) 444-7000
Fax: (407) 444-7956
Web site: www.aaa.com
Contact: Kathy Morgan
Direct phone: (407) 444-7911

Pesources: AAA is a federation of more than 1,000 offices nationwide which can be contacted regarding educational

materials and support for public service efforts.

Advocates for Highway and Auto Safety

750 First Street, NE

Suite 901

Washington, DC 20002 Phone: (202) 408-1711 Fax: (202) 408-1699

Web site: www.saferoads.org

Resources: Status of state impaired driving legislation; information on how to get involved in state legislative activities.

National Commission Against Drunk Driving

8403 Colesville Pd.
Sliver Spring, MD 20906
Phone: (240) 247-6004
Fax: (240) 247-7012
Web site: www.ncadd.com
Contact: John Moulden

Pesources: Technical assistance includes statistical data, resource referrals, conference reports, and other program

awareness materials.

National Road Safety Foundation, Inc. (formerly The Manocherian Foundation)

3 New York Plaza 18th Floor

New York, NY 10004 Phone: (212) 837-4844 Fax: (212) 837-4938 Contact: Michelle Garcia

Resources: VHS films: *The Aftermath* and *Sex, Lies & Profits* (both free of charge) and educational films concerning

safe driving.

National Safety Council

1121 Spring Lake Drive Itasca, IL 60143-3201 Phone: (630) 285-1121 Fax: (630) 285-1315 Web site: www.nsc.org

Resources: Information, statistics,

and programs addressing impaired driving.

National Transportation Safety Board

490 L'Enfant Haza East, SW Washington, DC 20594 Phone: (202) 314-6175 Fax: (202) 314-6178 Web site: www.ntsb.gov Contact: Kevin Quinlan E-mail: guinlak@ntsb.gov

Pesources: Legislation, testimony, safety recommendations,

advice, and speakers.

Network of Employers for Traffic Safety (NETS)

8150 Leesburg Pike

Suite 410

Vienna, VA 22182 Phone: (703) 891-6005 Fax: (703) 891-6010

Web site: www.trafficsafety.org Email: nets@trafficsafety.org

Resources: Technical assistance includes state program coordinator contact information, statistical data, resource referrals, conference reports, and other program awareness materials.

Other Law Enforcement Organizations

International Assoc. of Campus Law Enforcement Admin.

2304 lyy Road

Charlottesville, VA 22903 Phone: (804) 924-8837 Fax: (804) 982-2817 Contact: Michael Sheffield E-mail: ms7e@#virginia.edu

Federal Agencies

Substance Abuse and Mental Health Services

Administration - Center for Substance Abuse Prevention

(SAMHSA-CSAP) 5600 Fishers Lane Pockville, MD 20857

Phone: (800) 729-6686 (NCADI)

Fax: (301) 468-6433 Web site: www.samhsa.gov

Resources: National Clearinghouse for Alcohol and Drug Information (NCADI) is the national resource for current and comprehensive information about substance abuse prevention. The latest studies and surveys, resource guide, video and other types of information and materials are available.

National Institute on Drug Abuse

6001 Executive Boulevard Bethesda, MD 20892 Phone: (888) NIH-NIDA Fax: (301) 443-7397

Web site: http://www.nida.nih.gov E-mail: Information@ists.nida.nih.gov

Resources: Offers numerous reports, scientific research and other publications involving alcohol and drug abuse.

National Institute on Alcohol Abuse and Alcoholism (NIAAA)

6000 Executive Boulevard, Willco Building

Bethesda, MD 20892-7003 Phone: (301) 443-3860 Fax: (301) 480-1726

Web site: http://www.niaaa.nih.gov/ E-mail: niaaaweb-r@exchange.nih.gov

Resources: Conducts research and disseminates findings to healthcare providers, researchers, policy makers, and the public.

Office of Juvenile Justice and Delinquency Prevention U.S. Department of Justice, Office of Justice Programs

810 Seventh Street, NW Washington, DC 20531 Phone: (202) 307-5911 Fax: (202) 514-6382

Web site: http://ojjdp.ncjrs.org E-mail: askjj@ojp.usdoj.gov

Pesources: OUDP offers a number of grants, programs

and materials involving juvenile justice issues.

Centers for Disease Control

1600 Clifton Pd., NE Atlanta, GA 30333 Phone: (800) 311-3435 Fax: (404) 639-7394

Web site: http://www.cdc.gov/ E-mail: netinfo@cdc.gov

Pesources: Current fact sheets, reports, activities

and other materials are available.

U.S. Department of Education

400 Maryland Avenue, SW Washington, DC 20202-0498 Phone: (800) USA-LEARN Fax: (202) 401-068

Web site: http://www.ed.gov

E-mail: CustomerService@inet.ed.gov

Resources: Offers information for teachers, administrators, policy makers, researchers, parents, students, and others in

the education community.

U.S. Department of Justice

Tenth Street and Constitution Avenue, NW

Washington, DC 20030 Phone: (202) 514-2007 Fax: (202) 514-4371

Web site: http://www.usdoj.gov

Pesources: Provides community support through publications

and documents relating to impaired driving and zero

tolerance laws.

Media and Entertainment Media Organizations

The Advertising Council

1203 19th Street, SW

4th Hoor

Washington, DC 20036 Phone: (202) 331-9153 Fax: (202) 331-9790

Web site: www.adcouncil.org E-mail: info@adcouncil.org Contact: Akiko Yabuki

Resources: Produces more than 35 campaigns each year on a variety of issues, including the "Innocent Victims"

impaired driving campaign.

Entertainment Industries Council, Inc.

1760 Reston Parkway, Suite 415

Peston, VA 20190-3303 Phone: (703) 481-1414 Fax: (703) 481-1418 E-mail: EICEast @aol.com

Contacts: Marie Dyak or Larry Deutchman

Resources: Video: Learning the Hard Way; depiction suggestions; impaired driving media recommendations.

National Association of Broadcasters

1771 N Street, NW Washington, DC 20036 Phone: (202) 429-5447 Fax: (202) 429-5410 Web site: www.nab.org Contact: Jennifer Livengood

Pesources: Scripts and TV public service announcements as well as background and programming ideas for broadcasters

on alcohol abuse and drinking and driving.

Retail and Industry Organizations

Cellular Telecommunications Industry Association (CTIA)

1250 Connecticut Avenue, NW #800

Washington, DC 20036 Phone: (202) 785-0081 Fax: (202) 785-0721

Web site: www.wow-com.com E-mail: wowcom@ctia.org

phones while driving and reporting impaired drivers.

Health Communications, Inc.

The TIPS® Program

1101 Wilson Boulevard, Suite 1700

Arlington, VA 22209

Phone: (703) 524-1200 or (800) GET-TIPS

Fax: (703) 524-1487 Web site: www.gettips.com E-mail: info@gettips.com

Contacts: Suzanne Cosgrove or Baine Berry

Resources: Provide workshops to train people to prevent intoxication (available for on-site, off-site, concessions, social functions, casinos, workplace, parents and universities); Safe

Holiday Party Tips press release; and speakers.

National Alcohol Beverage Control Association

4216 King Street West Alexandria, VA 22302 Phone: (703) 578-4200 Fax: (703) 820-3551

Web site: http://www.nabca.org

Resources: Provides programs and information on the benefits and preservation of the alcohol beverage control systems.

National Association of Convenience Stores

1600 King Street

Alexandria, VA 22314-3436 Phone: (703) 684-3600 Fax: (703) 836-4564

Web site: www.cstorecentral.com

Contact: Lindsay Hutter

Pesources: Training materials for employees selling beer;

techniques for alcohol management.

NHTSA Regional Offices

Region I

Transportation Systems Center

Kendall Square Code 903 Cambridge, MA 02142 Phone: (617) 494-3427 Fax: (617) 494-3646

States - CT, ME, MA, NH, RI, VT

Region II

222 Mamaroneck Avenue

Suite 204

White Flains, NY 10605 Fhone: (914) 682-6162 Fax: (914) 682-6239 States – NY, NJ, PR, VI

Region III

10 South Howard Street

Suite 6700

Baltimore, MD 21201 Phone: (410) 962-0090 Fax: (410) 962-2770

States - DE, DC, MD, PA, VA, WV

Region IV

61 Forsyth Street, SW Suite 17T30 Atlanta. GA 30303

Phone: (404) 562-3739 Fax: (404) 562-3763

States - AL, FL, GA, KY, MS, NC, SC, TN

Region V

19900 Governor's Drive

Suite 201

Olympia Fields, IL 60461 Phone: (708) 503-8822 Fax: (708) 503-8991

States - IL, IN, MI, MN, OH, WI

Region VI

819 Taylor Street

Room 8a38

Fort Worth, TX 76102-6177

Phone: (817) 978-3653 Fax: (817) 978-8339

States - AR, LA, NM, OK, TX and the Indian Nations

Region VII

901 Locust Street

Rm 466

Kansas City, MO 64106 Phone: (816) 329-3900 Fax: (816) 329-3910 States – IA, KS, MO, NE

Region VIII

555 Zang Street

Poom 430

Denver, CO 80228 Phone: (303) 969-6917

Fax: (303) 969-6294

States - CO, MT, ND, SD, UT, WY

Region IX

201 Mission Street

Suite 2230

San Francisco, CA 94105

Phone: (415) 744-3089

Fax: (415) 744-2532

States - AZ, CA, HI, NV, American Samoa, Guam,

Northern Mariana Island

Region X

3140 Jackson Federal Building 915 Second Avenue Seattle, WA 98174 Phone: (206) 220-7640 Fax: (206) 220-7651 States – AK, ID, OR, WA

State Highway Safety Offices

Alabama

Director

Department of Economic and Community Affairs

P.O. Box 5690

401 Adams Avenue

Montgomery, AL36103-5690

Phone: (334) 242-5803

Fax: (334) 242-0712

Alaska

Director

Highway Safety Office

3132 Channel Drive

Poom 145

Juneau, AK 99801-7898

Phone: (907) 465-4374

Fax: (907) 465-4030

Arizona

Director

Governor's Office of Community and Highway Safety

3030 North Central

Suite 1550

Phoenix, AZ 85012

Phone: (602) 255-3216

Fax: (602) 255-1265

Arkansas

Director

Highway Safety Programs

One State Police Plaza Little Pock, AR 72209

Ettle i bok, Al 172209

Phone: (501) 618-8583

Fax: (501) 618-8222

California

Director

Office of Traffic Safety

7000 Franklin Boulevard

Suite 440

Sacramento, CA 95823

Phone: (916) 262-0997

Fax: (916) 262-2960

Colorado

Chief Engineer

Engineering Design and Construction Division Department of Transportation

4201 East Arkansas Avenue Denver, CO 80222 Phone: (303) 757-9273 Fax: (303) 757-9219

Connecticut

Director

Division of Highway Safety Department of Transportation

P.O. Box 317546 2800 Berlin Turnpike Newington, CT 06131-7546 Phone: (860) 594-2370 Fax: (860) 594-2374

Delaware

Secretary

Department of Public Safety

P.O. Box 818 Dover, DE 19903-0818 Phone: (302) 739-4321

Fax: (302) 739-4874

District of Columbia

Director

Transportation Safety Division

Frank D. Reeves Center 2000 14th Street, NW 7th Hoor Washington, DC 20009 Phone: (202) 671-0492 Fax: (202) 671-0617

Horida

Transportation Safety Department of Transportation

605 Suwanne Street MS-57 Tallahassee, FL 32399-0450 Phone: (850) 922-5820

Fax: (850) 922-2935

Georgia

Director

Governor's Office of Highway Safety

1 Park Tower 34 Peachtree Street Suite 1600 Atlanta, GA 30303 Phone: (404) 656-6996 Fax: (404) 651-9107

Hawaii

Director of Transportation

869 Punchbowl Street Honolulu, HI 96813 Phone: (808) 587-6302 Fax: (808) 587-6303

Idaho

Director

Department of Transportation

P.O. Box 7129 3311 West State Street Boise, ID 83707 Phone: (208) 334-8807 Fax: (208) 334-8195

Illinois

Director

Division of Traffic Safety Department of Transportation

P.O. Box 19245 3215 Executive Park Drive Springfield, IL 62794-9245 Phone: (217) 782-4972 Fax: (217) 782-9159

Indiana

Executive Assistant

Governor's Office State House

Room 206

Indianapolis, IN 46204

Phone: (317) 232-2588 Fax: (317) 232-3443

lowa

Commissioner

Department of Public Safety

Wallace State Office Building

Des Moines, IA 50319

Phone: (515) 281-3907

Fax: (515) 281-6190

Kansas

Secretary

Department of Transportation Docking Street Building

7th Hoor

Topeka, KS 66612-1568

Phone: (785) 296-3756

Fax: (785) 291-3010

Kentucky

Commissioner

State Police Headquarters

919 Versailles Poad

Frankfort, KY 40601-2638

Phone: (502) 695-6303

Fax: (502) 573-1429

Louisiana

Executive Director Highway Safety Commission

P.O. Box 66336

Baton Pouge, LA 70896

Phone: (225) 925-6991

Fax: (225) 922-0083

Maine

Director

Bureau of Highway Safety

164 State House Station

Augusta, ME04333

Phone: (207) 624-8756

Fax: (207) 624-8768

Maryland

Administrator

State Highway Administration

707 North Calvert Street

Baltimore, MD 21203-0717

Phone: (410) 545-0400

Fax: (410) 209-5009

Massachusetts

Director

Governor's Highway Safety Bureau

10 Park Plaza

Suite 5220

Boston, MA 02116

Phone: (617) 973-8911

Fax: (617) 973-8917

Michigan

Executive Director

Office of Highway Safety Planning

P.O. Box 30633

4000 Collins Road

Lansing, MI 48909-8133

Phone: (517) 336-6477

Fax: (517) 333-5756

Minnesota

Acting Commissioner

Department of Public Safety

445 Minnesota Street

Suite 1000

St. Paul, MN 55101-2156

Phone: (612) 296-6642

Fax: (612) 297-5728

Mississippi

Executive Director

Governor's Highway Safety Programs Department of Public Safety

P.O. Box 23039 Jackson, MS 39211 Phone: (601) 987-4990 Fax: (601) 987-4154

Missouri

Director

Department of Public Safety

P.O. Box 104808 Jefferson City, MO 65110 Phone: (573) 751-7643 Fax: (573) 634-5977

Montana

Administrator

Department of Transportation

P.O. Box 201001 2701 Prospect Avenue Poom 109 Helena, MT 59620-1001 Phone: (406) 444-7312 Fax: (406) 444-0807

Nebraska

Director

Department of Motor Vehicles

P.O. Box 94789 301 Centennial Mall South Lincoln, NE 68509 Phone: (402) 471-3900 Fax: (402) 471-9594

Nevada

Acting Director
Department of Motor
Vehicles and Public Safety

555 Wright Way Carson City, NV 89711-0099 Phone: (775) 684-4556 Fax: (775) 687-4692

New Hampshire

Coordinator

Highway Safety Agency

Pine Inn Plaza

117 Manchester Street Concord, NH 03301 Phone: (603) 271-2131 Fax: (603) 271-3790

New Jersey

Director

Division of Highway Traffic Safety

225 East State Street

CN-048

Trenton, NJ 08625 Phone: (609) 633-9300 Fax: (609) 633-9020

New Mexico

Secretary

Highway and Transportation Department

P.O. Box 1149 1120 Cerrillos Poad Santa Fe, NM 87503-1149 Phone: (505) 827-5110 Fax: (505) 827-5469

New York

Commissioner of Motor Vehicles

Swan Street Building Empire State Flaza Albany, NY 12228 Fhone: (518) 474-0841 Fax: (518) 474-9578

North Carolina

Director

Governor's Highway Safety Program

215 East Lane Street Paleigh, NC 27601 Phone: (919) 733-3083 Fax: (919) 733-0604

North Dakota

Director

Department of Transportation

608 East Boulevard Avenue Bismarck, ND 58505-0700 Phone: (701) 328-2581 Fax: (701) 328-1420

Ohio

Director

Department of Public Safety

P.O. Box 182081 Columbus, OH 43218-2081 Phone: (614) 466-3383 Fax: (614) 466-0433

Oklahoma

Commissioner

Department of Public Safety

3600 North Martin Luther King Avenue Oklahoma City, OK 73136 Phone: (405) 425-2001 Fax: (405) 425-2324

Oregon

Transportation Safety Division

Oregon Department of Transportation

25 Union St., NE Salem, OR 97301 Phone: (503) 986-4192 Fax: (503) 986-4341

Pennsylvania

Deputy Secretary

Highway Safety Administration

400 North St. 9th Floor Harrisburg, PA

Harrisburg, PA 17120 Phone: (717) 787-6875 Fax: (717) 787-5491

Rhode Island

Director

Department of Transportation

State Office Building Smith Street Providence, FI 02903 Phone: (401) 222-2481 Fax: (401) 222-6038

South Carolina

Director

Department of Public Safety

5400 Broad Fiver Poad Columbia, SC 29210 Phone: (803) 896-7839 Fax: (803) 896-7881

South Dakota

Secretary

Department of Commerce and Regulation

118 West Capitol Flerre, SD 57501 Fhone: (605) 773-3178 Fax: (605) 773-3018

Tennessee

Commissioner

Department of Transportation

James K. Polk State Office Building 505 Deaderick Street Suite 700 Nashville, TN 37243

Phone: (615) 741-2848 Fax: (615) 253-5523

Texas

Executive Director

Department of Transportation

125 East 11th Street Austin, TX 78701-2483 Phone: (512) 305-9501 Fax: (512) 305-9567

Utah

Commissioner

Department of Public Safety

4501 South 2700 West Salt Lake City, UT 84114 Phone: (801) 965-4463 Fax: (801) 965-4608

Vermont

Department of Public Safety

103 South Main Street Waterbury, VT 05671-2101 Phone: (802) 244-1317 Fax: (802) 244-1106

Virginia

Commissioner

Department of Motor Vehicles

P.O. Box 27412 2300 West Broad Street Richmond, VA 23269-0001 Phone: (804) 367-6602 Fax: (804) 367-6631

Washington

Director

Traffic Safety Commission

1000 South Cherry Street MS/PD-11

Olympia, WA 98504 Phone: (360) 753-6197 Fax: (360) 586-6489

West Virginia

Director

Criminal Justice and Highway Safety Division

1800 Kanawha Boulevard, East Building 3, Room 113 Charleston, WV 25317 Phone: (304) 558-2723 Fax: (304) 558-1987

Wisconsin

Secretary

Department of Transportation

Hill Farms State Office Building P.O. Box 7910 4802 Sheboygan Avenue #120B Madison, WI 53707-7910 Phone: (608) 266-1113 Fax: (608) 266-9912

Wyoming

State Highway Safety Engineer

Highway Safety Program 5300 Bishop Boulevard Cheyenne, WY 82009-3340 Phone: (307) 777-4450 Fax: (307) 777-4250

American Samoa

Commissioner

Department of Public Safety

P.O. Box 1086 Pago Pago, AS 96799 Phone: 011 (684) 633-1111 Fax: 011 (684) 633-7296

Guam

Director

Governor's Highway Safety Representative

542 N. Marine Drive Tamuning, GU 96911 Phone: (671) 646-3131 Fax: (671) 649-6178

Indian Nation

Program Administrator
Indian Highway Safety Program
Bureau of Indian Affairs
Department of the Interior
201 Third St.,
Suite 310

Albuquerque, NM 87102 Phone: (505) 245-2100 Fax: (505) 245-2100

Mariana Islands

Commissioner
Department of Public Safety, CNMI
Governor's Highway Safety Representative

P.O. Box 791 C.K. Saipan, MP 96950 Phone: (670) 664-9000 Fax: (670) 664-9019

E-mail: commish@dps.gov.mp

Puerto Rico

Secretary of Transportation
Department of Public Works
Box 41269, Minillas Station
Senturos, PR 00940

Santurce, PR 00940 Phone: (787) 723-3590 Fax: (787) 727-0486

Virgin Islands

Governor's Representative Office of Highway Safety

Lagoon Street Complex, Fredriksted St. Croix, VI 00840 Phone: (340) 776-5820

Fax: (340) 772-2626 E-mail: viohs@slands.com

PUBLICITY AND PROMOTION



ommunity support is a key to the success of your enforcement efforts. You can create greater support for your efforts through public education. And one of the best ways to reach your community is through the media. This section of the booklet shows you how media support can help raise community awareness of this problem.

The first step toward a successful media outreach effort is to appoint an experienced public information officer who knows and understands the local media. Another important step is research. Become familiar with local reporters and writers and stay up-to-date on the issues they write about. This will help you pitch your story to the media. It is important to develop interesting and appealing story lines, or events that tell your story. Media are less likely to report your story if they don't see immediate value in it.

Choosing Your Outlets

No matter where you are, you should be able to find media outlets to convey the *You Drink & Drive. You Lose.* message to the public. The following is a list of media outlets you should contact:

- cable and local television stations
- radio stations
- daily newspapers (urban and/or community-based)
- weekly newspapers (urban and/or community-based) and
- industry magazines.

GET YOUR TOOLKIT...

at least 2 months prior to each mobilization, partners will be provided media tools to help create a united message nation-wide. Materials are available on NHTSA's website. www.nhtsa.dot.gov—before you begin, you should understand what each tool is, and how it fits into your media outreach activities.

Media Advisory

Media advisories are used to "sell" your event. The advisory tells the who, what, when and where of your event in a concise manner. It explains why your event is newsworthy. It should be released at least three days before the event and followed up by phone calls to assignment desks and reporters you think might be interested in covering your story. You can also use the advisory to invite the media to observe law enforcement officers during sobriety checkpoints and saturation patrols. A sample appears in the back pocket of this booklet.

News Release

News releases tell your story. They are typically released on the day of the event for publicity, or following an event to describe what took place. You can adapt the sample release in the back pocket of this booklet to suit your event and send it out to the media contacts that received the advisory.



Letter to the Editor

A letter to the editor is an appeal to the public to join in supporting your enforcement efforts. It is an opportunity to inform the community about this problem and the steps you are taking to remedy it. You should send the letter approximately 10 days to two weeks before your enforcement period to ensure it is placed in daily newspapers. A sample appears in the back pocket of this booklet.

Opinion-Editorial (op-ed)

The op-ed is a brief statement from an opinion leader in the community on a subject in which he or she is considered an authority. These statements can influence public opinion and are opportunities for the media to support your cause. You should send the op-ed to the newspapers you have identified approximately seven to 10 days prior to the event. A sample appears in the back pocket of this booklet.

Drop-in News Article

The drop-in article is a pre-written news story. The article provided in the back pocket of this booklet can be used to inform your community about impaired driving and the need for greater enforcement. It can also be used in your community newspapers, on web pages or in newsletters.

Radio Scripts

Radio stations are required to broadcast public service messages to the community. Use this to your advantage by providing local stations with the scripts provided in the back pocket of this booklet. You should accompany the scripts with a letter explaining how impaired driving is a problem in your community and ask for the station's support in your efforts to reduce the problem. Suggest that traffic reporters can remind listeners that *You Drink & Drive. You Lose.* and about increased enforcement activities. It is a good idea to place a follow-up call to the station to make sure they've received the scripts, and to further encourage their use.

Print Public Service Announcements (PSAs)
 Just like radio stations, newspapers and magazines may use print PSAs. You should send the PSAs (along with a cover letter) to newspapers approximately two to three weeks before your enforcement efforts. Placement of these free ads in the weeks prior to the event can help raise awareness of the problem and build momentum for enforcement period efforts. Camera-ready print PSAs are located in the back pocket of this booklet. Encourage local newspapers and magazines to publish these PSAs.



OUTREACH STRATEGIES

You know your local media best. Over time, you may develop a strong sense of which stories various media outlets will find newsworthy. Use these outreach strategies to publicize your local You Drink & Drive. You Lose, enforcement efforts.

Plan Ahead

The earlier you begin, the easier it will be for you to generate positive media results for your activities. Advance notice helps editors and producers plan their schedules to include coverage of your story or event. You can adapt the sample letter to the editor and sample news release to notify the media of your planning, and the reasons such action is necessary. Coordinate your outreach activities with local partners, such as MADD, Nationwide Insurance, or other groups in your community that are active in the fight against impaired driving.

After you have sent out your letters, PSAs and releases, immediately telephone media contacts to pitch your story (in this case, the enforcement period and its activities).

Be Prepared

Sometimes a story is written from the news release. But there are times that a reporter may want to conduct an interview to add more detail or flavor. When the time for an interview comes, it is important to understand the procedure.

Research the types of stories the interviewing reporter has done in the past. Be considerate of the interviewer's schedule — journalists and other media professionals work with extremely tight deadlines. Be prepared for the media to contact you. If they do not receive your input in time, they will not include you in the story and may be less likely to contact you in the future.

Reporters are only interested in information that constitutes real news, not self-promotion. It is important to stay current with local crash data, to ensure an informative and efficient interview. Provide prompt and accurate responses to an interviewer's questions. If you don't feel comfortable answering a question or don't have the information to accurately answer, be honest with the reporter. Say you don't know the answer but you will get back to them right away. By doing so, the media is more likely to respect you and use your information, now and in future stories.

Finally, determine the messages you want to communicate. Figure out the questions that you want to be asked and know your answers ahead of time, and stick to your message regardless of the questions. (If you already know what you want to say, it will be easier to work those points into the discussion.) A media interview question and answer is located on page 42 to help you prepare your key messages.

Stay Available

Encourage the media to contact you with follow-up questions. Reporters may call you back as they begin to write their stories. This is another opportunity to pitch your message and ensure your views and statements are accurately expressed.

Further the Relationship

Don't consider the media merely a vehicle for conveying your messages. The media can also play an active role by becoming a partner in your enforcement efforts.

Say it with pride!

By being a part of the You Drink & Drive. You Lose. enforcement period, your department's enforcement efforts gain added credibility by being affiliated with a national effort.

Since it's initial launch, more than 150 million people have been exposed to the You Drink & Drive. You Lose. message. You can help expand that number by specifically mentioning You Drink & Drive. You Lose. in your department's publicity and promotion efforts including media advisories, news releases, materials for the driving public, etc.

Stand up and be counted as part of the newest and most successful national impaired driving campaign yet! Identify your department's Fourth of July and December enforcement efforts as part of the You Drink & Drive. You Lose. National Mobilizations to stop impaired driving!



WHAT TO EXPECT

Remember, there are two sides to every issue and some reporters might take a negative view of enforcement. Initiating partnerships with the media gives you an opportunity to provide individual reporters with the facts, and possibly prevent such a point of view. Once you have sent out your materials, contacted your local media outlets, and participated in interviews, there are some results you should reasonably expect to see. These include:

- Stories publicizing your enforcement period efforts.
- Stories highlighting the impaired driving problem in the nation and your community, as well as organizations (like yours) working to solve the problem.
- Educational stories highlighting alternatives to impaired driving.
- Reporters utilizing you as a community expert in future impaired driving stories.
- Sponsorships by media organizations of community You Drink & Drive. You Lose. events and activities.

What if the story is negative?

Remember that there are two sides to every issue and some editors/producers might take a negative view of your efforts. There will be times when a negative quote or story will appear about your group or its activities. You shouldn't let this discourage you from conducting sobriety checkpoints and saturation patrols in the future, or to continue promoting your efforts through the media.

If you decide to respond to a negative story, here are some basic rules...

- Don't insult the writer or publication.
- Be positive in your tone.
- Correct bad information clearly and concisely.
- Use facts not emotions.



MEDIA INTERVIEW QUESTIONS & ANSWERS

What is the difference between sobriety checkpoints and saturation patrols?

- At sobriety checkpoints, law enforcement officials evaluate drivers for signs of alcohol or drug impairment at certain points on the roadway. Vehicles are stopped in a specific sequence, such as every other vehicle or every fourth, fifth or sixth vehicle.
- Saturation patrols are concentrated enforcement efforts
 that target impaired drivers by observing moving violations
 such as reckless driving, speeding, aggressive driving,
 and others. Saturation patrols are spread over a larger
 geographic area.
- In saturation patrols, motorists and motorcyclists are evaluated on an individual basis because certain behaviors have been displayed to law enforcement officers while the vehicle is in motion.
- Sobriety checkpoints must display warning signs to motorists, whereas saturation patrols do not.
- Well-publicized sobriety checkpoints and saturation patrols educate the general driving public that breaking traffic laws is a serious problem and that violators will be punished.

Why do we need sobriety checkpoint and saturation patrol programs?

- According to the National Highway Traffic Safety
 Administration (NHTSA), an impaired driver can be on the road 772 times before getting caught and being arrested.
- Seasonal increases in alcohol and drug use help local agencies target their enforcement efforts.
- Sobriety checkpoints and saturation patrols provide law enforcement officials with effective tools for removing impaired drivers from roads and highways.

Are sobriety checkpoints legal?

- In 1990, the U.S. Supreme Court upheld the constitutionality
 of sobriety checkpoints in Michigan v. Sitz. The court
 decided that the interest in reducing the incidence of
 impaired driving was sufficient to justify the brief intrusion
 of a properly conducted sobriety checkpoint. If conducted
 properly, sobriety checkpoints do not constitute illegal
 search and seizure in most states.
- Thirty-nine states, plus the District of Columbia, can legally conduct sobriety checkpoints.
- The use of sobriety checkpoints as a deterrent is restricted or prohibited in the following states: Alaska, Idaho, Louisiana, Michigan, Minnesota, Oregon, Rhode Island, Texas, Wisconsin, Washington and Wyoming.
- Please check the laws in your area to find out if sobriety checkpoints are legal in your state.



Who favors sobriety checkpoints and saturation patrols?

- Surveys indicate that 75 percent of Americans favor the use of sobriety checkpoints as a law enforcement tool.
- The International Association of Chiefs of Police, Operation C.A.R.E. and the National Sheriffs' Association favor them.
- Citizen groups such as Mothers Against Drunk Driving, Remove Intoxicated Drivers, Safe Communities, Students Against Destructive Decisions and Citizens AgaiNst Drug Impaired Drivers (C.A.N.D.I.D.) strongly favor their use.
- Private entities such as the Nationwide Insurance and the National Commission Against Drunk Driving have advocated their increased use for many years.
- Federal agencies such as the National Transportation Safety Board and NHTSA also strongly favor their use.

What makes sobriety checkpoints and saturation patrols so effective?

- Sobriety checkpoints and saturation patrols help law enforcement officials detect and arrest impaired drivers.
- They also are a strong deterrent to people who might choose to drive after drinking or using drugs by increasing the perceived risk of arrest.

Where and when are the best times to run sobriety checkpoints?

- Sobriety checkpoints and saturation patrols are generally conducted on weekend nights at locations where impaired driving is high according to arrest and crash records.
- However, sobriety checkpoints and saturation patrols can take place anywhere or at any time in a community.

What are the concerns about sobriety checkpoints?

- Some think that sobriety checkpoints cause traffic jams and detain people for long periods of time. Well-conducted, well-planned checkpoints delay drivers no more than a few minutes, or the length of an average traffic signal.
- Some think that checkpoints are costly, time-consuming and labor intensive; however, small-scale checkpoints can be conducted with as few as three to five officers.
- Typically, checkpoints use 10 to 12 officers or more.

How do I set up a sobriety checkpoint in my community?

- Only authorized law enforcement agencies can conduct sobriety checkpoints or saturation patrols.
- The National Highway Traffic Safety Administration (NHTSA) has guidelines on how checkpoints should be conducted in a safe and legal manner. For more information, materials can be ordered through NHTSA's Website at www.nhtsa.dot.gov
- Sobriety checkpoints and saturation patrols should be part of a community's ongoing impaired driving prevention program and/or Safe Communities program.

TIMELINES

TIMELINES FOR PLANNING AND CONDUCTING ENFORCEMENT EFFORTS

n today's busy world it seems like there is never enough time to plan. These timelines are offered as suggestions. They cover:

- Planning checkpoints and patrols
- Promoting and publicizing your effort and
- Conducting a town hall meeting.

Even if your department is experienced in planning sobriety checkpoints and saturation patrols, you might find some new ideas.



Planning and Operations of a Checkpoint or Patrol

6 months out

- Assign a senior officer to plan the sobriety checkpoint or saturation patrol.
- Convene a meeting of local law enforcement agencies.
- Develop an operations plan for the checkpoint or patrol.
- ☐ Prepare an alternative plan in the event of inclement weather or other sudden change in circumstances.
- Assess current personnel's experience and/or training in standard procedures and operations associated with staffing and staging a checkpoint or patrol.
- Assess personnel who are trained in SFST and DRE.

5 months out

- Enlist the support of a prosecuting attorney familiar with your state, county and city laws regarding sobriety checkpoints and saturation patrols.
- ☐ Identify legally mandated requirements and the types of evidential information that will be needed to prosecute cases arising from the checkpoint or patrol.
- Choose several locations as potential locations for checkpoints.
- Conduct traffic flow assessments on possible checkpoint sites at the same time of day you plan to conduct the checkpoint.
- Check to make sure that the signage and other warning devices to be used at the checkpoint are in working order.
- Conduct training of personnel assigned to staff the checkpoint.



4 months out

- Choose a site with ample shoulder space for detained motorists and vehicles.
- Determine the method that will be used to stop vehicles passing through the checkpoint.
- Verify that signage and warning signals meet federal, state or local transportation codes. Check the Manual of Uniform Traffic Control Devices.

3 months out

- Inform the jurisdiction's presiding judge of the proposed checkpoints and patrols.
- Seek the judge's insight on what steps and activities are required to effectively adjudicate cases.
- ☐ Make sure that the checkpoint is visible from a far distance.
- Order or reserve any additional signage that might be needed at the checkpoint.
- Make arrangements to transport equipment to be used at the checkpoint.
- Identify potential sponsors of your department's public education literature.
- Estimate the number of copies of brochures, fliers and evaluations you plan on distributing to drivers passing through the checkpoints.

- □ Solicit volunteers to assist you from community and advocacy groups such as Mothers Against Drunk Driving, Students Against Destructive Decisions, Safe Communities coalition, and Neighborhood Watch.
- Actively solicit sponsorship of the literature.

1 month out

- ☐ Confirm the sponsorship of the literature.
- ☐ If literature will be printed, get camera-ready art to the printer.
- ☐ Verify the number of volunteers who will be on hand to assist you.

Two weeks out

- ☐ Brief assigned staff of progress on a weekly basis.
- ☐ If literature will be photocopied, get camera-ready art to the copy shop.
- Conduct a volunteer orientation meeting.

Day of the checkpoint or patrol

- Brief all assigned staff on their roles at and the procedures of the checkpoint or patrol.
- Remind staff and volunteers of any special rules that apply to your jurisdiction.
- Provide the drivers passing through the checkpoint a questionnaire to evaluate your effort.

Publicity and Promotion

3 months out

- Begin reviewing your department's media lists.
- ☐ Update the media lists as necessary.
- □ Select a date and place for a news conference.
- Coordinate the promotional effort with other law enforcement agencies in your area.

1 month out

- Write a media advisory and news release publicizing the checkpoint or patrol.
- Work with your local newspaper to run print public service announcements promoting the checkpoint or patrol.
- Encourage the local paper to run an article about the effect of impaired driving in your community.
- Ask local radio stations to read public service announcements announcing the checkpoints and patrols.
- Select a location for a news conference.

2 weeks out

- Mail a media advisory to key media contacts in your community.
- ☐ Mail a letter to the editors of local newspapers regarding the checkpoint or patrol.
- ☐ Invite the media to cover the checkpoint or a training session in preparation for it.
- Provide local radio stations with the scripts for them to read on air.
- Confirm the location of the news conference, as well as any audio-visual needs, including "mult" boxes for TV and radio news crews.
- Mail an opinion-editorial to the editors of local newspapers regarding the importance of checkpoints and patrols in the fight against impaired driving.

7 days out

- ☐ Fax a media advisory to key media contacts inviting them to the news conference.
- ☐ Invite key media contacts to attend the checkpoint or ride along during the patrol.

3 days out

■ Begin calling media contacts to confirm their receipt of the information.

1 day out

- ☐ Fax the news release to select media contacts.
- ☐ Be available for pre-event interviews.

Day of the event

- Conduct the news conference.
- ☐ Be available for interviews after the announcement.

Day after the event

- □ Send out a second news release reporting the results of the checkpoint or patrol (i.e., the number of cars/motorcycles that passed through the checkpoint, the number of arrests made, etc.)
- Offer yourself as a resource for future stories about impaired driving.
- Send a thank you note to media covering your checkpoint or patrol.

Planning a Town Hall Meeting

3 months out

 Begin discussing the idea of putting together a town hall meeting with potential partners and speakers.

2 months out

- □ Hold meeting for partners to discuss dates and agenda for town hall meeting.
- ☐ Invite speakers to participate.

6 weeks out

Secure a location that has adequate room for a speakers panel, the audience members, and the press. You'll want a room large enough to accommodate everyone, but small enough to make sure the room appears full.

1 month out

- Send out a media advisory to local news outlets (TV, radio and print).
- Make follow up calls to reporters to make sure they received your release and put it on their event calendar.
- ☐ Confirm your location and make plans to have a podium and microphone set up in advance.

3 weeks out

- ☐ Call your partners and speakers to confirm their attendance.
- Make sure they know how long they have to speak (i.e., not more than five minutes) so that they can prepare their remarks.

1 week out

☐ Call members of the media to remind them of your event and urge them to attend. Distribute the meeting agenda to speakers and partners.

Day of the Event

- Get to your location early to make sure everything is set up as desired.
- ☐ Greet participants and show them to their places.
- ☐ Steer media to a reserved section. Start on time and keep the panel moving swiftly.

After the Event

- ☐ Send a news release highlighting the meeting's results and outcome.
- Be sure to mention who spoke and the number of people who attended.
- ☐ Follow up by telephone with members of the media who attended the meeting.

LAW ENFORCEMENT Training

IMPAIRED DRIVING -Law enforcement training

t some point in their lives, three out of every ten Americans will be involved in an impaired driving crash.

Comprehensive enforcement training programs are essential to maximize the likelihood of detecting, investigating, arresting and convicting impaired drivers.

These training programs will help law

enforcement agencies support the You Drink & Drive. You Lose. effort. This comprehensive impaired driving prevention program is designed for states and communities to use in reducing alcohol-related deaths in their communities and nationally.

The following impaired driving training courses are available for law enforcement personnel who are committed to reducing the numbers of deaths and injuries resulting from impaired drivers.



This course was developed by NHTSA and approved by the International Association of Chiefs of Police (IACP). National standards have been established by IACP to ensure consistency in the content, delivery, and application of this training program. The NHTSA/IACP basic course is the only curriculum that meets these standards.

During the 24-hour training program, law enforcement officers learn:


- How to recognize behavior that points toward impaired driving;
- The importance of the SFST battery, and how to properly administer the tests. This is reinforced through the use of two correlation workshops;

- When to make an impaired driving arrest;
- How to write accurate and detailed reports;
- How to give clear and convincing testimony.

In addition, two training modules have been developed to introduce officers to the skills needed to detect and apprehend drug impaired drivers. This module, in either the four or eight hour format, can be taught as part of the basic SFST training curriculum or as a stand-alone.

DWI Detection and Standardized Field Sobriety Testing (SFST) Instructor Training

Individuals who have successfully completed the basic SFST training course, have demonstrated skills and experience in administering the SFST battery, and who have the desire to teach others are eligible to attend this training.



This 32-hour training program helps participants develop the skills to become effective instructors in the SFST basic course.

- The first 16 hours consists of lectures and discussions that focus on teaching theory and skills.
- During the next 16 hours, participants practice teaching portions of the SFST program. Participants are evaluated on their preparation, presentation, and technique.

DWI Detection and Standardized Field Sobriety Testing (SFST) Refresher Training Course

This self-instructional SFST refresher training course is available in a CD-ROM format. It is designed to assist law enforcement officers who have already taken and successfully completed the NHTSA/IACP SFST training course.

The IBM-compatible disc contains information that refreshes an officer's skills in:

- Recognizing and interpreting DWI evidence;
- Administering and interpreting the scientifically validated field sobriety tests; and
- Describing DWI evidence clearly and convincingly.

Drug Recognition Expert (DRE) Training

This training program is designed for law enforcement officers who have successfully completed a NHTSA/IACP approved SFST course and whose agency has been approved for participation by NHTSA/IACP.

Participants learn basic drug terminology, pharmacology, how to identify the signs and symptoms of drug impairment associated with the seven drug categories, and how to conduct the twelve step evaluation.

The training program is in three phases:

- The Pre-School two days of lectures and hands-on exercises. Introduces officers to basic drug terminology, pharmacology, the seven categories of drugs, and the twelve steps of the evaluation process.
- The DRE School seven days of classroom training and hands-on exercises. This training builds on the foundation of knowledge acquired during the Pre-School, and teaches officers how to evaluate drug impaired drivers.
- The Certification Training This phase of the training requires officers, assigned in small groups, to evaluate drug-impaired subjects, while being supervised and evaluated by a certified DRE instructor.

Training is complete when a participant demonstrates proficiency as a DRE and fully meets the international standards established by the IACP, or exceeds those standards in states with more stringent requirements.

This course was developed by NHTSA and approved by the International Association of Chiefs of Police (IACP). National standards have been established by IACP to ensure consistency in the content, delivery, and application of the DRE training program. The NHTSA/IACP curriculum is the only curriculum that meets these standards.

Principles and Techniques of Drug Recognition Expert (DRE) Training: The DRE Instructor School

Individuals who have been certified as DREs are eligible to attend this training.

Officers learn the essentials of sound teaching practices and are given ample opportunity to practice their newly acquired skills in teaching sessions.

The first two days of this five day training course focus on the principles and techniques of teaching, and on how they apply to the DRE curricula. On the third and fourth days, participants teach selected parts of the Pre-School and/or the DRE School. During the fifth day, officers learn to plan and manage an alcohol workshop, and also learn how to effectively conduct certification training.

Drug Impairment Training for Educational Professionals (DITEP)

To help combat the growing problem of drugs in the educational environment, three states - Arizona, Kansas and New York - developed training programs for their educational professionals. In cooperation with the International Association of Chiefs of Police (IACP) and the National Highway Traffic Safety Association (NHTSA), the strengths from the three programs were combined together to form this training module.

Drug Recognition Experts provide school administrators, teachers, and nurses with a systematic approach to recognizing and evaluating drug abusers within the academic environment. Early intervention strategies can then be implemented.

Youth Enforcement Workshop for Law Enforcement Managers

This workshop is intended to teach unit commanders or law enforcement management why enforcement is problematic with teen-agers, and what strategies can be employed by law enforcement officers to effectively deal with the problem. The workshop will:

- Provide information about how drugs, alcohol, and impaired driving affect youth;
- Identify the obstacles to effective enforcement;
- Identify strategies to overcome enforcement obstacles; and
- Encourage specific actions to be taken by law enforcement management to increase youth enforcement

Protecting Lives, Saving Futures

This training is being developed by the American Prosecutors Research Institute's National Traffic Law Center to train law enforcement and prosecutors in the detection, apprehension, and prosecution of impaired drivers (alcohol and other drugs), and youthful offenders.

Law enforcement officers and prosecutors will learn about the challenges and difficulties that each other face in impaired driving cases. This allows for a greater understanding by law enforcement officers as to what evidence prosecutors must have in an impaired driving case. Conversely, prosecutors will learn what they can reasonably expect from officers at the arrest scene, and learn to ask better questions. Toxicologists will teach about breath, blood and urine testing, while optometrists will teach about the effects of alcohol and other drugs on an individual's eyes, specifically horizontal gaze nystagmus (HGN).

Prosecutors and law enforcement officers will participate in interactive training classes that teach:

- Initial detection and apprehension of an impaired driver;
- Standardized Field Sobriety Tests (SFST) and the effective documentation of observations of suspects;
- The medical background of the HGN, including the correlation of HGN to alcohol and other drugs;
- The scientific background of the breath/blood/urine tests and advantages and limitations of forensic testing;
- Identification of impairment due to drugs other than alcohol; and
- The effective presentation of evidence in court through mock trial sessions.

For more information concerning these courses, contact your NHTSA Regional Office Training Coordinator.

EVALUATION

EVALUATION



The goal of any impaired driving enforcement effort is to reduce the amount of drinking and driving in order to reduce crashes and fatalities.

How do you know if you've accomplished this? This is where evaluation comes in. You need to gather data on what your program is doing, and what it is accomplishing. This doesn't have to be hard, or complicated, and you are probably already collecting much of the information.

For state or national programs, researchers typically obtain several years' worth of "before" data - - before the program began, and compare it to "after" data, once the program has been implemented or ended. They may also compare the data from the program area to another "comparison" site - - similar in demographics and other respects, but without a comparable program. The data set often includes the number of arrests, crashes, and fatalities. By collecting this type of data, and running statistical analyses, holding other variables constant (e.g., new laws that have been implemented or change in vehicle miles driven, you can have a good sense of whether your program is having an impact. If you are in a large

jurisdiction, and have access to an evaluation specialist (perhaps through a university), this is the way to go.

For many communities, the number of crashes or fatalities are too small to allow for meaningful statistical analysis, or you may not have the resources to have an evaluator study your program. In these cases you can still gather critical data that can be used as a management tool to examine the success of your program, and to assist in planning future enforcement efforts. Collecting this type of data will not allow you to say that your program "caused" a reduction in crashes or fatalities, but you can see if your program met other, proximal goals, like reaching the public with a strong "don't drink and drive" message. Note that with sobriety checkpoints, having a large number of impaired driving arrests should not be seen as a measure of whether the enforcement was a success. The goal of a sobriety checkpoint is to provide a "general deterrence" message to the community, and through your publicity and marketing, convince people not to drink and drive. The number of crashes involving impaired driving should go down.

Collect data on:

- Number of press releases announcing the enforcement effort
- Number (and type) of other marketing efforts to announce the enforcement program to the local community (e.g., Chief of Police talking on local radio news about upcoming checkpoints, electronic message boards).
- Number (and which) agencies are participating
- Number of sworn officers
- Number of non-sworn officers
- Number of volunteers
- Number of vehicles passing thru the checking (number of "contacts" with the public)
- Number of vehicles detained
- Number of individuals given a SFST
- Number of impaired driving arrests
- Number of arrests above .08 (or .10)
- Number of zero tolerance arrests
- Number of driving on a suspended license arrests
- Number of seat belt citations
- Number of seat belt warnings
- Number of child restraint citations
- Number of child restraint warnings
- Number of other traffic arrests, citations, or warnings
- Number of stolen vehicles recovered
- Number of felony arrests
- Number (and type) of weapons seized
- Number of arrests for drug violations
- Number of fugitives apprehended

 Number of times the event made it into the news – that is, the number of "earned" media instances (tv, radio, newspapers). This data can often be obtained with the help of a clipping service.

Information should also be collected on the public's awareness of the enforcement effort, and their attitudes towards drinking and driving. Surveys can be conducted by telephone, at Department of Motor Vehicle offices, or with bounce-back cards at a checkpoint. These surveys should be conducted before, during, and after your enforcement effort.

Sample questions include:

- During the last twelve months, how often did you usually drink any alcoholic beverages, including beer, light beer, wine, wine coolers, or liquor? (give options)
- In the past 30 days, how many times have you driven within two hours after drinking any alcohol? (give options)
- Within the last three months, how often do you think you may have driven after drinking too much? (give options)
- Compared with three months ago [time frame before the program began], are you now driving after drinking – more, less, or about the same?
- Do you support the use of checkpoints to combat drinking and driving?
- Which of these enforcement programs have you heard of? (List name of the local program, as well as national programs such as You Drink and Drive. You Lose and Friends Don't Let Friends Drive Drunk, and made-up campaign names, to see if there is true name recognition.)

RESOURCES

AVAILABLE MATERIALS TO HELP WITH YOUR CAMPAIGN ACTIVITIES



NHTSA's Office of Traffic Safety Programs strives to provide national leadership and technical assistance to states and communities in addressing impaired driving issues. Provided below is an inventory of resources and programs available to states and communities as you implement activities of the campaign *You Drink & Drive. You Lose.* The materials listed in this section may also be ordered at the NHTSA Web site at: www.nhtsa.dot.gov

States and communities are encouraged to access these materials through the Web. Materials may also be ordered by:

Mail to:

U.S. DOT/NHTSA Media and Marketing Division, NTS-21 Attn: TSP Resource Center Orders 400 7th Street, SW Washington, DC 20590

Fax to:

NHTSA

Media and Marketing Division, NTS-21 Attn: TSP Resource Center Orders

Fax: 202-493-2062

When requesting materials, please use the DOT HS number or order number, when available.

As future materials are developed and distributed for the *You Drink & Drive. You Lose.* campaign, these resources and programs will again be included, and will focus on specific target audiences. The materials listed in this section deal primarily with public education, sobriety checkpoints and saturation patrols, enforcement and prosecution.

The inventory is presented in five areas including:

- Prevention and Public Education
- Legislation
- Sobriety Checkpoints and Saturation Patrols
- Enforcement, and
- Prosecution, Adjudication and Treatment.

For a full listing of NHTSA impaired driving related materials, please refer to the *Law Enforcement Action Kit Resource Guide* or the NHTSA Website at www.nhtsa.dot.gov

Prevention and Public Education

 You Drink & Drive. You Lose. A Guide for Building a Comprehensive Impaired Driving Program

NHTSA's new impaired driving prevention campaign was developed as the voice of the new national partnership aimed at intensifying the fight against impaired driving. The goal of *You Drink & Drive. You Lose.* is to enhance national awareness about the deadly toll impaired driving exacts on America's communities and to generate a greater national urgency to stop the senseless killing and injury on our nation's highways. This guide provides the framework for a comprehensive impaired driving program at the state and local level.

DOT HS 808 896 (Order # 2P1073)

 Partners in Progress: An Impaired Driving Guide for Action

This report serves as a guide for addressing the nation's impaired driving problem and reaching the national goal to reduce alcohol-related fatalities to 11,000 by the year 2005. The guide focuses on strategies and action steps for reaching the goal, in collaboration with new and existing partners. Individual sections include: public education; individual responsibility; health care; businesses and employers; legislation; enforcement and adjudication; and technology. *DOT HS 808 365 (Order # 2P1035)*

Innocent Victims National Campaign

Through a joint effort with the Ad Council, NHTSA has developed a multimedia PSA campaign focusing on the "Innocent Victims" message to recreate public outrage and concern about the loss of innocent lives from drinking and driving. This campaign features photographs and stories of innocent victims who lost their lives because of alcohol impaired drivers. The PSAs encourage individuals, who have the chance, to make the right choice and intervene and "Get the Keys" by showing real consequences of not interceding. It is the second most successful current Ad Council campaign, having earned in 1998 more than \$111 million in donated media time. For more information, please visit the Ad Council Website at www.adcouncil.org/fr_camp_current.html

 Community How To Guide – Underage Drinking Prevention

This is a series of nine Guides, developed by the National Association of Governor's Highway Safety Representatives (NAGHSR), addressing the fundamental components of planning and implementing a comprehensive underage drinking prevention program. The Guides are designed to be brief, easy-to-read, and easy-to-use. Each guide contains a resource section to assist readers in obtaining additional and detailed information about the topics covered in that guide. The appendices include useful tools for each topic area that provide coalitions and organizations a jump-start in their planning and implementation activities. DOT HS 809 209 (Order # 2P1059)

2000 x 2000 Campaign

SADD's 2000 x 2000 Campaign is designed to reduce teenage alcohol-related fatalities to no more than 2,000 by the end of the year 2000. Each year a national press event is held at the U.S. Capitol to attract national media attention to the issues of underage drinking and driving. Materials have been distributed to all SADD chapters with instructions on forming partnerships with law enforcement, the courts, parents, private businesses and other important community entities. For more information, contact the SADD National Office at 508-481-3568.

 Impaired Driving in the United States — State Cost Fact Sheets

Under a grant with the National Public Services Research Institute (NPSRI), fact sheets were developed on the economic costs of alcohol-related crashes on a state-by-state basis, and the effectiveness of impaired driving laws on the number of alcohol-related crashes. State Fact Sheets are available only on NHTSA's website at www.nhtsa.dot.gov

Impaired Riding Campaign Materials

Based upon results of focus group testing with motorcyclists and law enforcement officers, NHTSA released a set of print materials to address the problem of impaired motorcycle riding. The theme for this campaign is based upon the concept of motorcyclists accepting responsibility for their actions and the understanding these actions affect more than the individual motorcyclists. These materials, which target two age groups, (21- 25-year-olds, 25 and over) include two brochures, two posters, a flyer that fits into a business letter envelope, print public service announcements, and a folder.

DOT HS 808 443 (Order # 6P0098)

Riding Straight

The Motorcycle Safety Foundation, with support from NHTSA, has revised the impaired riding module of the Motorcycle RiderCourse: Riding and Street Skills. Riding Straight is a 12-minute video addressing the effects of alcohol on the skills needed to safely operate a motorcycle and discussing ways peers can tactfully prevent friends from riding impaired. The accompanying Riding Straight: Leader's Guide provides information to individual wishing to deliver a stand-alone program addressing impaired riding. The Leader's Guide includes a sample flyer and press release, a reproducible worksheet, a summary of the video's major points, and suggested topics to cover in a group discussion. For additional information contact the Motorcycle Safety Foundation, 2 Jenner Street, Suite 150, Irvine, CA 92718-3812. Phone: (949) 727-3227.

Impaired Perspectives

This brochure describes the drinking and driving problem in America. It presents historical, current, and future perspectives around the issue of impaired driving and provides suggestions on what can be done.

DOT HS 808 211 (Order # 2P1004)

Shattered Dreams — How-to-Guide and Video

This describes how to conduct a "grim reaper" and mock crash with local advocacy groups to increase awareness of underage drinking issues. To obtain a copy, please contact NHTSA's Media and Marketing Division via fax at (202) 493-2062, or visit the NHTSA website at www.nhtsa.dot.gov

Zero Tolerance Means Zero Chances Peer Action Guide

This Peer Action Kit is designed to provide groups conducting Zero Tolerance activities with the resources they need to effectively plan and promote their events, including

the program brochure, resource guide, media guide, fact sheets, talking points, logo sheets, and camera-ready artwork for hand-out fliers and print public service announcements. Copies can be ordered by visiting the NHTSA Web site at www.nhtsa.dot.gov DOT HS 809 034 (Order # 9P0018)

MADD National Sobriety Checkpoint Week Program Guide

This provides suggestions for working with law enforcement, the community, the media and local corporations to conduct sobriety checkpoints. It contains sample documents, as well as examples of successful past checkpoint programs. For more information, contact MADD National at: P.O. Box 541688, Dallas, TX 75354-1688, 1-(800) GET-MADD.

Or visit the MADD Website at www.madd.org

Safe Communities

NHTSA's Safe Communities tool kit contains materials that help implement local programs that target impaired driving and other traffic safety problems through Safe Community Coalitions.

DOT HS 808 578 (Order # 5P0026)

Legislation

Digest of State Alcohol-Related Safety Legislation

This annual digest reports the status of State laws that are concerned with alcohol-impaired driving offenses and alcoholic beverage control.

DOT HS 808 830 (Order # 2P0400)

 Research on the Effectiveness of Laws: an Evaluation of the Specific Deturent Effect of Vehicle Impoundment on Suspended, Revoked and Unlicensed Drivers in California

NHTSA has previously studied the effectiveness of: Vehicle impoundment (An Evaluation of the Specific Deterrent Effect of Vehicle Impoundment on Suspended, Revoked and Unlicensed Drivers in California); 1997 DOT HS 808 727 (Order # 7P0095)

Setting Limits, Saving Lives: The Case for .08 BAC Laws

NHTSA, in conjunction with the National Safety Council, developed this informative, easy-to-understand handbook on .08 blood alcohol concentration (BAC). It presents information for use by safety advocates at the local level to support state .08 BAC laws. It includes an overview of the impaired driving problem, a description of the .08 law, the rationale behind .08, the effect of various BACs on crash risk, myths about .08, consumer education and public support, law enforcement aspects, and a summary of the effects of the law in terms of crash reductions.

Presidential Plan for Making .08 BAC the National Legal Limit

On March 3, 1998, more than 150 representatives of national organizations and highway safety partners at the White House to witness President Clinton address the Nation on setting new standards to prevent impaired driving. The President directed the Secretary of Transportation to work with Congress, other Federal agencies, the states, and other concerned safety groups to develop a plan to promote the adoption of a .08 BAC legal limit. NHTSA developed a plan to address the components of the President's directive entitled Presidential Plan for Making .08 BAC the National Legal Limit.

Presidential Initiative for Making .08 BAC the National Legal Limit — A Progress Report

This progress report updates activities since the President's initial directive, documenting activity in executive leadership, legislation, research and evaluation, federal agencies, and private sector partners. To obtain a copy, please contact NHTSA's Media and Marketing Division via fax at (202) 493-2062, or visit the NHTSA website at www.nhtsa.dot.gov

State Legislative Fact Sheets

These fact sheets provide current information on specific legislative topics. Each publication presents legislative status updates; crash, injury, and fatality statistics; cost savings estimates; and listings of groups and agencies that support

the legislation. The sheets are a quick and simple way to become familiar with a legislative issue and gain direction on how to obtain further information or locate other groups supporting the legislation. State Legislative Fact Sheet Topics for Impaired Driving are:

- 0.08 BAC Illegal Per Se Level (2P0028)
- Administrative License Revocation (2P0027)
- Graduated Driver Licensing System (2P0026)
- Vehicle and License Plate Sanctions (5P0204)
- Open Container Laws (2P1065)
- Repeat Intoxicated Driver Laws (2P1064) and
- Zero Tolerance Laws to Reduce Alcohol-Impaired Driving By Youth (2P0042).

Questions Most Frequently Asked About Administrative License Revocation (ALR)

This brochure provides basic information about the administrative license revocation or suspension of the driver's license of individuals who refuse or fail a chemical test to determine their blood alcohol concentration. ALR is a measure that has proven to be a most effective deterrent to driving while under the influence of alcohol or drugs.

DOT HS 807 906 (Order # 2P0036)

Saving Teenage Lives: The Case for Graduated Driver Licensing

NHTSA, in collaboration with the National Safety Council, developed an easy-to-understand handbook on graduated driver licensing. The handbook includes a discussion of the problem; stages of graduated licensing; effectiveness of graduated driver licensing; questions and answers; results from the U.S. and other countries; and a model law. DOT HS 808 801 (Order # 2P1043)

Sobriety Checkpoints and Saturation Patrols

 An Evaluation of Checkpoint Tennessee: Tennessee's Statewide Sobriety Checkpoint Program

This report evaluates the results of Checkpoint Tennessee, a sobriety checkpoint program initiated in 1994 by the Tennessee Highway Patrol. The traffic safety impact of dramatically increasing the number of sobriety checkpoints

conducted throughout the state was analyzed, and results indicate a 20.4 percent reduction in alcohol-related crashes. This significant decrease was achieved with relatively low implementation costs.

DOT HS 808 841 (Order # 7P0108)

Experimental Evaluation of Sobriety Checkpoint Programs

This report documents a study to determine the effects of four different sobriety checkpoint programs and one program of roving patrols on alcohol-involved crashes, public awareness, perceived risk of arrest and other dependent measures.

DOT HS 808 287 (Order # 7P0006)

Pilot Test of Selected DWI Detection Procedures for Sobriety Checkpoints

This report contains evaluations of a variety of initial screening procedures that might be used by police officers to differentiate between impaired and sober drivers at sobriety checkpoints. Tests include horizontal gaze nystagmus, observations of driving and stopping behavior, the driver's personal appearance, a divided attention task, and a passive alcohol sensor.

DOT HS 806 724 (Order # 2P0214)

Saturation Patrols Targeting Impaired Driving for County Police: Guidelines

This manual assists agencies interested in the development, implementation and management of saturation patrols, especially those that emphasize the detection of impaired drivers. DOT HS 807 983A (Order # 4P0922)

Use of Sobriety Checkpoints for Impaired Driving Enforcement

This manual describes operational considerations that police administrators should use for legal, effective and safe sobriety checkpoints. The publication contains guidelines, a briefing guide, suggested motorist survey questions and a suggested model policy.

DOT HS 807 656 (Order # 4P0002)

Evaluation

The Art of Appropriate Evaluation: A Guide for Highway Safety Program Managers

This handbook is a tool for highway safety program managers who want to evaluate the effectiveness of their programs. The guide document different kinds of evaluation and key benefits of conducting evaluations. DOT HS 808 894 (Order # 5P0233)

Enforcement

Breath Testing

Evolving from work started in the early 1970s, NHTSA maintains up-to-date model specifications for evidential breath test devices, as well as calibrating units for evidential breath testers, and alcohol screening devices. As part of this program, NHTSA updates Conforming Products Lists (CPLs) for each class of devices (evidential breath testers, alcohol screening devices, and calibrating units for evidential breath testers). Other laboratory research on alcohol measurement issues (e.g., ignition interlock devices, salivalcohol test devices, etc.) are periodically undertaken when resources allow. This program also supports the DOT-wide workplace alcohol testing program. To obtain a copy, please contact NHTSA's Media and Marketing Division via fax at (202) 493-2062, or visit the NHTSA website at www.nhtsa.dot.gov

Field Validation of Standardized Field Sobriety Tests (SFSTs) at Lower BAC Limits

Standardized Field Sobriety Tests (SFSTs), used routinely by law enforcement since the mid-1980s, were originally validated at the .10 BAC level. Now that many states have lowered their BAC limit to .08 BAC, there was a need to determine whether these standardized tests are also appropriate for use at the new, lower BAC limit. This report summarizes field findings. SFST materials are only available to law enforcement.

DOT HS 808 839 (Order # 7P0110)

DWI Detection at BACs below 0.10

NHTSA has sponsored a number of research projects during the past twenty years to improve law enforcement officers' ability to detect drivers and motorcyclists whose driving/riding is impaired by alcohol. Now that many states have lowered the legal BAC limit to 0.08, and many others have passed zero-tolerance laws for youth under 21, there is a need to identify driving cues that predict DWI at BACs below 0.10.

A technical report describing this research is available (DOT HS 808 654) (2P1044) as well as training materials for police use. *The Visual Detection of DWI Motorists* (DOT HS 808 677) is a brochure with accompanying training video for law enforcement to identify DWI motorists at BACs below 0.10.

DOT HS 808 677 (Order # 2P1048)

Field Test of On-Site Drug Detection Devices

NHTSA is sponsoring a major field test of on-site drug detection devices for use by law enforcement. These devices are disposable urine test kits that determine the presence or absence of drugs (e.g., marijuana, amphetamines, and cocaine). ISA Associates of Alexandria, VA are conducting the research in collaboration with the Center for Human Toxicology of the University of Utah. The two cooperating police agencies are the Nassau Co., New York Police Department, and the Houston, Texas Police Department. The project is scheduled for completion by June of 2000.

DOT HS 808 677 (Order # 2P1048)

Visual Detection of DWI Motorists

This brochure provides law enforcement officers with information on detecting impaired motorists, articulating observed behaviors on arrest reports and ways to support officers' expert testimony. A compact DWI Detection Guide is provided, along with a summary of the research that led to the guide, explanations of the 24 driving cues and a description of post-stop cues that are predictive of DWI. DOT HS 808 677 (Order # 2P1048)

The Detection of DWI Motorcyclists

This brochure provides law enforcement officers information on identifying behavioral cues to detecting impaired motorcycle operators. The brochure discusses 14 rider behaviors found to best distinguish between impaired and unimpaired motorcyclists. In addition to a training video available for roll-call settings, a pocket detection guide accompanies the brochure (DOT HS 807 856;

Order # 2P0905). A technical report, The Detection of DWI Motorcyclists (DOT HS 807 839; Order # 6P0026), that provides additional details of the research is available. DOT HS 807 856 (Order # 6P0058)

Horizontal Gaze Nystagmus: The Science and the Law

A resource guide for law enforcement, prosecutors, and judges on horizontal gaze nystagmus as a component of NHTSA's Standardized Field Sobriety Testing Program. DOT HS 808 938 (Order # 5P0235)

Training

Standardized Field Sobriety Testing (SFST) and Drug Recognition Expert (DRE) Training Programs

These training programs are provided to states and communities for law enforcement officers. A training curriculum is available for each program to train instructors. NHTSA and IACP have developed standards for the DRE and SFST programs. Available through state highway safety offices or through NHTSA regional offices.

Youth DWI and Underage Enforcement Manual

Manual written by police officers describing effective strategies and techniques for enforcing underage drinking laws and youthful impaired driving laws.

DOT HS X0522 (Order # 4P0068)

• Traffic Court Technology Seminars and Judicial Fellowship Program

The American Bar Association (ABA) works with NHTSA to conduct regional seminars on technology used in traffic cases for detection and prosecution, as well as technology to be used in traffic courts for more effective adjudication and sanctioning. The ABA also administers the NHTSA Judicial Fellowship program for a sitting judge to participate on a part-time basis as the Judicial Fellow. Contact the ABA Judicial Division at (312) 988-5742 for more information.

Prosecutor Outreach Program

The National Association of Prosecutor Coordinators (NAPC) provides training at the state level for prosecutors in DWI cases. NAPC members are each coordinators for prosecutor training in their state and work directly with

local prosecutors. NAPC members set up the training, promote it, enroll prosecutors to attend, and provide the evaluation and follow-up. In addition NAPC members have a role as legislative liaisons to their state legislatures. NAPC is developing a Prosecutor's Public Relations Kit for Highway Safety that will provide local prosecutors with materials and instructions to support each activity and event in support of the *You Drink & Drive. You Lose.* campaign. The Kits will include instructions to prosecutors and their staff on community coalition building, media relations, and public education and awareness campaigns. To obtain a copy, please contact NHTSA's Media and Marketing Division via fax at (202) 493-2062, or visit the NHTSA website at www.nhtsa.dot.gov

Protecting Lives, Saving Futures

This training program is designed to train law enforcement officers and prosecutors together by the experts in their respective disciplines to enhance their abilities to work as a team in pursuit of successful prosecution of DWI cases. A team of experts in the fields of toxicology, optometry, prosecution and law enforcement were assembled by the National Traffic Law Center (NTLC) to develop the curriculum. The joint training approach allows all the involved disciplines to learn from each other inside a classroom rather than outside a courtroom five minutes before trial. For more information, please contact the National Traffic Law Center at 703-549-4253 or fax at 703-386-3195.

Prosecution, Adjudication, and Treatment

National Traffic Law Center

The National Traffic Law Center (NTLC), through funding from NHTSA, provides technical assistance and legal research to prosecutors, judges and law enforcement agencies on: Standardized Field Sobriety Tests (horizontal gaze nystagmus), Drug Evaluation and Classification Program (DEC), Administrative License Revocation, vehicular homicide, crash reconstruction, implied consent, impoundment, forfeiture, breath/blood testing, passive breath testing, zero alcohol tolerance, and many other highway safety related topics to ensure good court decisions and

case law. The clearinghouse contains: case law, model legislation, research studies, state statutes, training materials, trial documents, and a directory of professionals who work in the fields of crash reconstruction, toxicology, drug recognition, and others.

The NTLC publishes a quarterly newsletter, *Between the Lines*, that highlights current highway safety related legal issues, as well as a number of other materials useful to prosecutors and judges involved with impaired driving cases. For more information, please contact the National Traffic Law Center at 703-549-4253 or fax at 703-386-3195.

A Sentencing Guide for Judges and Prosecutors

NHTSA and the National Institute on Alcohol Abuse and Alcoholism (NIAAA) collaborated to develop *A Guide to Sentencing DUI Offenders* to facilitate training for judges and prosecutors involved in DUI Sentencing. Recognizing that youth under 21 often involve special circumstances, NHTSA and NIAAA have teamed up again to develop a new guide for judges and prosecutors called *Sentencing and Dispositions of Youth DUI and Other Alcohol Offenses: A Guide for Judges and Prosecutors.*DOT HS 808 365 (Order # 2P1027)

 Sentencing and Dispositions of Youth DUI and Other Alcohol Offenses — A Guide for Judges

and Prosecutors

This guide is designed to help judges and prosecutors better understand the available options for action when dealing with juvenile and alcohol-related offenses. It shows how judges and prosecutors can work outside of the court-room, alongside related administrative agencies, to prevent underage drinking and impaired driving offenses from occurring. The guide was developed by a panel of judges, prosecutors, researchers, alcohol and drug abuse counselors, probation officers and law enforcement agents. For a copy, please contact the Media and Marketing Division, NHTSA, NTS-21, 400 Seventh Street, SW, Washington, DC, 20590, send a fax to (202) 493-2062, or visit www.nhtsa.dot.gov (Order # 2P1061)

NHTSA MATERIALS ORDER FORM

Name			
Company			
Address			
City	State	Zip	
Phone	Fax		
F-mail Address			

Send completed form to:

National Highway Traffic Safety Administration

U.S. Department of Transportation Media and Marketing Division NTS-21, 400 7th Street S.W. Washington, D.C. 20590

Fax: (202) 493-2062

Web site: www.nhtsa.dot.gov

Prevention and Public Education

	Order No.	Qty.
You Drink & Drive. You Lose.	2P1073	
Campaign Program Guide	2110/3	
Partners in Progress:		
An Impaired Driving Guide for Action	2P1035	
Community How To Guides	2P1059	
Impaired Perspective	2P1004	
Safe Communities	5P0026	
Zero Tolerance Means		
Zero Chances Peer Action Guide	9P0018	
Impaired Riding Campaign Materials	6P0098	

Legislation

	Order No.	Qty.
Digest of State Alcohol-Related Safety Legislation	2P0400	
Research on the Effectiveness of Laws	7P0095	
.08 BAC Illegal Per Se Level	2P0028	
Administrative License Revocation	2P0027	
Vehicle and License Plate Sanctions	5P0204	
Graduated Driver Licensing System	2P0026	
Open Container Laws	2P1065	
Repeat Intoxicated Driver Laws	2P1064	
Questions Most Frequently Asked About Administrative License Revocation (ALR)	2P0419	

Sobriety Checkpoints and Saturation Patrols

Checkpoint Tennessee: An Evaluation of Tennessee's Statewide Sobriety	Order No.	Qty.
Checkpoint Program	7P0108	
Experimental Evaluation of Sobriety Checkpoint Programs	7P0006	
Pilot Test of Selected DWI Detection Procedures for Sobriety Checkpoints	2P0214	
Saturation Patrols Targeting Impaired Driving for County Police: Guidelines	4P0922	
Use of Sobriety Checkpoints for Impaired Driving Enforcement	4P0002	

Prosecution, Adjudication, and Treatment

	Order No.	Qty.
A Sentencing Guide for Judges and Prosecutors	2P1027	
Sentencing and Dispositions of Youth and Other Alcohol Offenses	2P1061	

Enforcement

	Order No.	Qty.
Field Validation of Standardized Field Sobriety Tests (SFSTs) at Lower BAC		
Limits 7P0110	7P0110	
DWI Detection at BACs Below 0.10	2P1044	
Field Test of On-Site Drug Detection Devices	2P1048	
Visual Detection of DWI Motorists	6P0058	
The Detection of DWI Motorcyclists	2P0008	
Visual Detection of DWI at Night	2A0611	
Horizontal Gaze Nystagmus: The Science and the Law	5P0235	
Youth DWI and Underage Enforcement Manual	4P0068	



BOUNCE BACK CARD

Thank you for participating in You Drink & Drive. You Lose. After conducting your activities, please complete this card. The feedback you provide will be used to create future campaign materials. This form is also available through the NHTSA Web site at: www.nhtsa.dot.gov Thank you for your valuable participation.

 Name				Position/Title	
				r Osition/Title	
Organization Nam	e				
Mailing Address				Floor/Suite	
City	State			Zip	
Phone	Fax			E-mail address	
Did you find these	materials helpful?	Yes	□No		
Please check the m	naterials that you feel we	re most h	elpful:		
How-to Guide	Timelines	Print	PSAs		
Partnerships	Available materials	Poste	er		
Publicity	Logo sheet				
☐Hand-out flyer					
What other materi	als would be helpful?				_
Please send	more copies of this bo	oklet.			
May we contact yo	ou about future efforts?	Yes	□No		You Drink & Drive.
Would you like to	share vour success story?	$\prod_{V \cap S}$	\square_{No}	Please contact mel	





You Drink & Drive. You Lose.

1901 L Street, NW Suite 300 Washington, DC 20036



Not sure if you've had too many?

I'll check for you.

THE FACTS:

- Drunk and drugged driving kills 16,000 people each year.
- More than 300,000 people are hurt and 1.5 million are arrested.
- One in three Americans will be affected by this violent crime in their lifetime.
- You, your friends, your family could be next.

SO BE PREPARED:

- If you drink, don't drive.
- Designate a sober driver.
- Call a taxi or ...
- Spend the night wherever you choose to celebrate.



Remember: When You Drink & Drive. You Lose.

Not sure if you've had too many?

I'll check for you.

Drunk and drugged driving kills 16,000 people each year. More than 300,000 people are hurt and 1.5 million are arrested. One in three Americans will be affected by this violent crime in their lifetime. You, your friends, your family could be next.

This holiday, law enforcement agencies across the country will stop impaired driving in its tracks. The holiday sobriety checkpoints and saturation patrols will help make the roads safer for everyone.

So be prepared. If you drink, don't drive. Call a taxi, designate a sober driver, or plan on spending the night wherever you choose to celebrate.

Remember...

You Drink & Drive. You Lose.



Sponsored by the National Highway Traffic Safety Administration *You Drink & Drive. You Lose.* campaign.

Not sure if you've had too many? I'll check for you.

Drunk and drugged driving kills 16,000 people each year. More than 300,000 people are hurt and 1.5 million are arrested. One in three Americans will be affected by this violent crime in their lifetime. You, your friends, your family could be next.

This holiday, law enforcement agencies across the country will stop impaired driving in its tracks. The holiday sobriety checkpoints and saturation patrols will help make the roads safer for everyone.

So be prepared. If you drink, don't drive. Call a taxi, designate a sober driver, or plan on spending the night wherever you choose to celebrate.

Remember...
You Drink & Drive. You Lose.



Sponsored by the National Highway Traffic Safety Administration You Drink & Drive. You Lose. campaign.



Sponsored by the National Highway Traffic Safety Administration You Drink & Drive. You Lose. campaign.

One in three Americans will be affected by this violent crime in their lifetime. You, your friends, your family could be next.

This holiday, law enforcement agencies across the country will stop impaired driving in its tracks. The holiday sobriety checkpoints and saturation patrols will help

So be prepared. If you drink, don't drive. Call a taxi, designate make the roads safer for everyone.

a sober driver, or plan on spending the night wherever you choose to celebrate.

Remember...

You Drink & Drive. You Lose.



a sober driver, or plan on spending the night wherever you choose to celebrate. So be prepared. If you drink, don't drive. Call a taxi, designate make the roads safer for everyone sobriety checkpoints and saturation patrols will help try will stop impaired driving in its tracks. The holiday their lifetime. You, your friends, your family could be next. One in three Americans will be affected by this violent crime in More than 300,000 people are hurt and 1.5 million are arrested Drunk and drugged driving kills 16,000 people each year This holiday, law enforcement agencies across the coun-I'll check for you.

I'll check for you.

Drunk and drugged driving kills 16,000 people each year.

More than 300,000 people are hurt and 1.5 million are arrested.

Remember...

You Drink & Drive. You Lose.



Sponsored by the National Highway Traffic Safety Administration You Drink & Drive. You Lose. campaign.

Not sure if you've had too many?

LOGO SHEET

USING THE LOGO IN ONE COLOR

When printing the logo in one color (black) use the logos provided below. All Screens print at 40%.

USING THE LOGO IN TWO COLORS

When printing the logo in two colors it is necessary to use the digital form of the *You Drink & Drive. You Lose.* logo.

The color breaks are:

- "You lose" = red (or PANTONE® 200)
- "You Drink & Drive.", road, glass = black

LOGO SIZE

The logo may be enlarged to any size. If using the logo larger than the one provided below, it will be necessary to use the digital form of the *You Drink & Drive. You Lose.* logo.

If the digital form of the logo is not available contact 202-736-1647.















































